Contents lists available at ScienceDirect

Discrete Optimization

journal homepage: www.elsevier.com/locate/disopt



A computational comparison of flow formulations for the capacitated location-routing problem



Claudio Contardo^{a,e,*}, Jean-François Cordeau^{b,d}, Bernard Gendron^{c,d}

^a Département de management et technologie, ESG UQÀM, 315 Ste-Catherine est, Montréal, Canada H2X 3X2
^b Canada Research Chair in Logistics and Transportation, HEC Montréal, 3000 chemin de la Côte-Sainte-Catherine, Montréal, Canada H3T 2A7

^c Département d'informatique et de recherche opérationnelle, Université de Montréal, C.P. 6128, succ. Centre-ville, Montréal, Canada H3C 3J7

^d Centre interuniversitaire de recherche sur les réseaux d'entreprise, la logistique et le transport (CIRRELT), C.P. 6128, succ. Centre-ville, Montréal, Canada H3C 3J7

^e Groupe d'études et de recherche en analyse des décisions (GERAD), 3000 chemin de la Côte-Ste-Catherine, Montréal, Canada H3T 2A7

ARTICLE INFO

Article history: Received 20 July 2011 Received in revised form 5 September 2012 Accepted 20 July 2013 Available online 8 August 2013

MSC: 90C27 90C57

Keywords: Location-routing Flow formulations Branch-and-cut

1. Introduction

ABSTRACT

In this paper we present a computational comparison of four different flow formulations for the capacitated location-routing problem. We introduce three new flow formulations for the problem, namely a two-index two-commodity flow formulation, a three-index vehicleflow formulation and a three-index two-commodity flow formulation. We also consider an existing two-index vehicle-flow formulation and extend it by considering new families of valid inequalities and separation algorithms. We introduce new branch-and-cut algorithms for each of the formulations and compare them on a wide number of instances. Our results show that compact formulations can produce tight gaps and solve many instances quickly, whereas three-index formulations scale better in terms of computing time.

© 2013 Elsevier B.V. All rights reserved.

In the *Capacitated Location-Routing Problem* (CLRP) we are given a set *I* of potential facility locations and a set *J* of customers. The problem consists in selecting a subset of facilities and in designing vehicle routes around these facilities so that every customer is visited exactly once. Each facility $i \in I$ has a capacity b_i and a fixed cost f_i . The fleet is unlimited and each vehicle has a capacity Q. Each customer $j \in J$ has a demand d_j . We define an undirected graph G = (V, E) where $V = I \cup J$ is the vertex set and E is the edge set. With every edge $\{i, j\} \in E$ is associated a routing cost c_{ij} for using the edge. The routing costs c_{ij} are assumed to satisfy the triangle inequality. Each route must start from and return to the same selected facility, and the sum of the demands of the customers served along a route cannot exceed Q. In addition, the total demand of the customers served in routes from facility *i* cannot exceed b_i . The objective consists in minimizing the sum of the routing costs and the fixed costs associated with the selected facilities.

A three-index mixed-integer programming formulation for the CLRP was introduced by Perl and Daskin [1] for the general case of an asymmetric network, heterogeneous vehicles and heterogeneous facilities. Its linear programming (LP)

^{*} Corresponding author at: Département de management et technologie, ESG UQÀM, 315 Ste-Catherine est, Montréal, Canada H2X 3X2. Tel.: +1514 343 7575; fax: +1514 343 7121.

E-mail addresses: claudio.contardo@cirrelt.ca, ccontard@gmail.com (C. Contardo), jean-francois.cordeau@cirrelt.ca (J.-F. Cordeau), bernard.gendron@cirrelt.ca (B. Gendron).

^{1572-5286/\$ –} see front matter s 2013 Elsevier B.V. All rights reserved. http://dx.doi.org/10.1016/j.disopt.2013.07.005

relaxation does not, however, provide lower bounds that are tight enough to be used within a branch-and-cut algorithm. Laporte et al. [2] proposed the first two-index vehicle-flow formulation for the LRP with uncapacitated facilities (ULRP). They have considered vehicle capacity cuts (CC) as well as chain barring constraints (CBC) and, by means of a branch-andbound algorithm, were able to solve small size instances. Based on this work, Belenguer et al. [3] recently proposed a twoindex integer programming formulation for the CLRP, providing strengthened versions of the CC and the CBC. They also introduced a new version of the facility capacity inequalities (FCI) and other constraints such as co-circuit constraints and depot degree constraints. The lower bounds obtained by their algorithm are very tight and suggest that by improving the separation algorithms as well as developing new families of valid inequalities, the cutting-plane approach would lead to a successful methodology for solving medium or even large size instances of the CLRP. Akca et al. [4] have introduced a mixed set partitioning/knapsack formulation obtained from a Dantzig-Wolfe decomposition of the three-index formulation that is solved by means of a branch-and-price method. The pricing problem consists in finding elementary paths of minimum reduced cost under capacity constraints. The lower bounds obtained by their algorithm show a significant improvement with respect to those obtained by the algorithms based on the two-index vehicle-flow formulation. More recently, Baldacci et al. [5] have proposed a branch-and-cut-and-price algorithm. They apply two bounding procedures to compute a tight lower bound, followed by the optimal solution of a small number of multiple depot vehicle routing problems (MDVRP). They provide a strengthened version of the CC as well as clique inequalities for the set-partitioning problem. Their algorithm improves the lower bounds of the previous approaches and solves to optimality instances with up to 199 customers and 14 facilities.

The CLRP is known to be NP-hard, as it combines (and includes as particular cases) both the Capacitated Vehicle Routing Problem (CVRP) and the Capacitated Facility Location Problem (CFLP). Authors have thus focused their attention on the development of heuristic methods to find good quality solutions in reasonable computing times. Most of these heuristics are based on decomposition techniques that solve location and routing subproblems. Depending on whether the algorithm iterates between the two subproblems, we distinguish between sequential algorithms [1] and iterative algorithms [6–9]. Tuzun and Burke [10] decompose the problem into location and routing subproblems, but the location decisions at each iteration only consider the opening of new facilities or the swapping of two already open facilities, so the whole algorithm rapidly converges to a local optimum. Other heuristics include memetic algorithms [11] and Lagrangian heuristics [12].

The main contributions of this paper can be summarized as follows:

- (i) We introduce three new formulations based on vehicle flows and commodity flows, which are proven to dominate, in terms of the LP relaxation lower bound, the two-index vehicle-flow formulation of Belenguer et al. [3] at the expense of adding more variables.
- (ii) We derive two new families of multistar inequalities from the commodity-flow formulations and introduce separation algorithms for using them with the vehicle-flow formulations.
- (iii) We introduce several new families of valid inequalities for the formulations introduced in this paper, and strengthen several of the existing ones.
- (iv) We introduce new, efficient separation algorithms for the inequalities used in our algorithms, which in many cases generalize those introduced by Belenguer et al. [3].
- (v) We perform a computational study comparing each of the formulations on a large number of instances and discuss their advantages and disadvantages.

The rest of the paper is organized as follows. In Section 2 we first describe the two-index formulation introduced by Belenguer et al. [3]. We then introduce the three new formulations based on vehicle flows and commodity flows. We prove that for the case of the commodity-flow formulations, some new classes of multistar inequalities are implied. We illustrate by means of an example the strength of each of the formulations as well as the different classes of multistar inequalities introduced. In Section 3 we present both existing and new families of valid inequalities for the CLRP. In Section 4 we begin by introducing a general heuristic for generating cuts, and we then introduce the separation algorithms for each of the valid inequalities introduced in the paper. In Section 5 we describe the branch-and-cut algorithms used in our experiments by specifying the separation and branching strategies. In Section 6 we present a computational study performed after running our algorithms on several families of instances. This is followed by the conclusions in Section 7. To improve clarity, we provide in the Appendix the proofs of the lemmas and propositions introduced in Sections 2–4.

2. Mathematical formulations

In this section we first describe the two-index formulation introduced by Belenguer et al. [3] for the CLRP with a homogeneous fleet and symmetric routing costs. In their modeling framework, facilities can be heterogeneous and thus have different capacities and fixed costs. We then introduce three new formulations based on vehicle flows and two-commodity flows. We end this section with an example that illustrates the potential strength of the formulations.

2.1. A two-index vehicle-flow formulation

In this section we present the two-index vehicle-flow formulation introduced by Belenguer et al. [3]. We first describe the notation that we will use throughout the article and then present the formulation itself. Let G = (V, E) be an undirected

graph, where $V = I \cup J$ and $E = \{\{u, v\} : u, v \in V\} \setminus I \times I$. For every subset $U \subseteq V$, we define $E(U) = \{\{u, w\} \in E : u, w \in U\}$, and $\delta(U) = \{\{u, w\} \in E : u \in U, w \notin U\}$. For every pair of disjoint subsets U and W, let also $(U : W) = \{\{u, w\} \in E : u \in U, w \notin U\}$. With every edge $e \in \delta(I)$ are associated two binary variables: x_e equal to 1 iff edge e is used once, and y_e equal to 1 iff edge e is used twice. With every edge $e \in E(J)$ is associated a binary variable x_e equal to 1 iff edge e is used. For every facility $i \in I$, let z_i be a binary variable equal to 1 iff facility i is selected. For a given edge set $F \subseteq E$ we define $x(F) = \sum_{e \in F} x_e$ and $y(F) = \sum_{e \in F} y_e$ (if $F \subseteq \delta(I)$). For a given subset $S \subseteq J$ of customers, we define $d(S) = \sum_{j \in S} d_j$, and a constant $r(S) = \lceil d(S)/Q \rceil$ which is a lower bound on the number of vehicles required to satisfy the demand of customers in S. Finally, we define $\overline{S} = J \setminus S$. The CLRP can then be formulated as the following integer program.

$$\min\sum_{i\in I} f_i z_i + \sum_{e\in E} c_e x_e + 2\sum_{e\in \delta(I)} c_e y_e \tag{VF2}$$

subject to

$$x(\delta(j)) + 2y(I:\{j\}) = 2 \quad j \in J$$

$$\tag{1}$$

$$x(\delta(S)) + 2y(I:S) \ge 2r(S) \quad S \subseteq J, |S| \ge 2$$

$$(2)$$

$$\begin{aligned} x_{ij} + y_{ij} &\leq z_i \quad i \in I, j \in J \\ x(I : \{j\}) + y(I : \{j\}) &\leq 1 \quad j \in J \\ x((I \setminus \{i\}) \cup \overline{S} : S) + 2y(I \setminus \{i\} : S) &\geq 2 \quad i \in I, S \subseteq J, \ d(S) > b_i \end{aligned}$$

$$\begin{aligned} (5) &= x(i(b) + I'_i) + x(i(b) + I_i) \\ (5) &= x(i(b) + I'_i) + x(i(b) + I_i) \\ (5) &= x(i(b) + I'_i) + x(i(b) + I_i) \\ (5) &= x(i(b) + I'_i) + x(i(b) + I_i) \\ (5) &= x(i(b) + I'_i) + x(i(b) + I_i) \\ (5) &= x(i(b) + I'_i) + x(i(b) + I_i) \\ (5) &= x(i(b) + I'_i) \\ (5) &= x(i(b) + I'_i) + x(i(b) + I'_i) \\ (5) &= x(i(b) +$$

$$X(\delta(S)) \ge Z(X(\{n\}:T) + X(\{j\}:T \setminus T\})) \qquad S \subseteq J, |S| \ge 2, n, j \in S, T \subseteq T$$

$$z_i \in \{0, 1\}$$
 $i \in I$ (7)
 $x_e \in \{0, 1\}$ $e \in E$ (8)

$$y_e \in \{0, 1\} \quad e \in \delta(I). \tag{9}$$

Demand constraints (1) impose that every customer vertex be visited once and also act as flow conservation equations. Constraints (2) are the capacity cuts (CC) which play a dual role: they forbid tours disconnected from facilities as well as tours serving a demand larger than Q. Constraints (3) ensure that there is no outgoing flow from unselected facilities. Constraints (4) forbid single-customer routes to be linked to two different facilities. Constraints (5) are the facility capacity inequalities (FCI). They forbid the existence of a set of routes leaving from a given facility *i* and serving a demand higher than b_i . Constraints (6) are the path constraints (PC) that prevent the route of a vehicle from joining two different facilities. These constraints are not valid when |S| = 1 and they are thus complementary to constraints (4).

Unlike in traditional CVRP formulations, two sets of variables (x and y) are associated with the edges in $\delta(I)$. One can in fact verify that if these variables are replaced with the aggregated variables $\bar{x}_e = x_e + 2y_e$, single-customer routes linked to two different facilities can no longer be correctly eliminated as we do with constraints (4).

2.2. A three-index vehicle-flow formulation

Due to their large number of variables, three-index formulations for vehicle routing problems have limited practical interest. In these formulations, two indices represent a certain edge while the third index indicates which vehicle uses this edge. These formulations naturally provide tighter bounds than their two-index counterparts when augmented by all of the known valid inequalities. However, they also present a lot of symmetry that makes them of little use within a branch-and-bound framework. In these formulations, swapping two identical vehicles in a feasible solution yields an equivalent solution. The number of equivalent solutions thus increases exponentially with the number of vehicles, which results in poor performance because of the time spent exploring similar nodes in the branch-and-bound tree. Reducing or eliminating symmetries is an active subject of research, and several approaches have been proposed for this purpose, namely perturbation techniques, variable fixing or symmetry breaking constraints. For a comprehensive survey of these techniques we refer to Margot [13].

In this section, we introduce a three-index vehicle-flow formulation that naturally eliminates symmetries. Indeed, we use the third index to specify the facility from which the edge is being visited. Switching two facilities does not provide an alternate equivalent solution, either because of feasibility (facility capacities may not be the same) or costs (fixed costs and/or routing costs from two different facilities may differ). Using the same notation as for the two-index vehicle-flow formulation, we define binary variables x_e^i equal to 1 iff edge e is used once by a vehicle being routed from facility $i \in I$ (naturally $x_{ij}^i = 0$ if $l, i \in I, l \neq i$). We also let y_{ij} be a binary variable equal to 1 iff edge $e = \{i, j\}$ is used twice (for single-customer routes) by a vehicle linked to facility *i*. We let u_{ij} be a binary variable equal to 1 iff customer *j* is served from facility *i*. Let us define the following notation. For an edge subset $F \subseteq E$ and a facility subset $H \subseteq I$ we let $x^H(F) = \sum_{i \in H} \sum_{e \in F} x_e^i$, and if $H = \{i\}$ is a singleton we let $x^i(F) = x^{\{i\}}(F)$. The formulation is the following:

$$\min \sum_{i \in I} f_i z_i + \sum_{i \in I} \sum_{e \in E} c_e x_e^i + 2 \sum_{i \in I} \sum_{j \in J} c_{ij} y_{ij}$$
(VF3)

subject to

$$x^{i}(\delta(\{j\})) + 2y_{ij} = 2u_{ij} \quad i \in I, j \in J$$
(10)

$$x^{i}(\delta(S)) + 2y(\{i\}:S) \ge \frac{2}{Q} \sum_{j \in S} d_{j}u_{ij} \quad i \in I, S \subseteq J, |S| \ge 2$$
(11)

$$\sum_{i \in I} d_j u_{ij} \le b_i z_i \quad i \in I$$
(12)

$$\sum_{i \in I} u_{ij} = 1 \quad j \in J \tag{13}$$

$$x_{ii}^{i} + y_{ii} \le u_{ii} \le z_{i} \quad i \in I, j \in J$$
(14)

$$z_i \in \{0, 1\} \quad i \in I \tag{15}$$

$$x_e^i \in \{0, 1\} \quad i \in I, e \in E \tag{16}$$

$$y_e \in \{0, 1\} \quad e \in \delta(I) \tag{17}$$

$$u_{ij} \in \{0, 1\} \quad i \in I, j \in J.$$
 (18)

Constraints (10) are a disaggregated form of the degree equations (1), whereas constraints (11) are a disaggregated form of the capacity inequalities (2). Constraints (12) are the facility capacity inequalities. Constraints (13) are the assignment constraints of customers to facilities. Constraints (14) link the assignment variables with the flow and location variables.

2.3. A two-index two-commodity flow formulation

Each facility node $i \in I$ is considered as a source of flow, to which we associate an additional sink node i'. Let us denote I' the set of sink facility nodes thus obtained, and consider the augmented *undirected* graph $\overline{G} = (\overline{V}, \overline{E})$ with $\overline{V} = V \cup I'$ and $\overline{E} = E \cup \{e = \{i', j\} : i' \in I', j \in J\}$. A route starting and ending at a facility i in the original graph will be mapped to a flow in the new graph starting at i and arriving to i'. For this purpose, let us introduce the following set of continuous variables. For every edge $e = \{i, j\} \in \overline{E}$, we define an arc variable w_{ij} which denotes the amount of flow traversing edge e if e is traversed from node i to node j, and w_{ji} represents the remaining capacity on the vehicle traversing this edge. If the trip is performed in the opposite direction the roles of w_{ij} and w_{ji} are reversed. To take into account the orientation defined by these new variables, we define for every set $U \subseteq V$, $w(\delta^+(U)) = \sum_{u \in U, v \notin U} w_{uv}, w(\delta^-(U)) = \sum_{u \in U, v \notin U} w_{vu}$. We keep variables y for single-customer trips, while variables w are only used for multiple-customer routes (i.e., routes serving two or more customers). Note that the orientation given by the w variables introduces symmetries, as the same route can now be performed in two directions. The following set of constraints are valid for the CLRP

$$w(\delta^{-}(\{j\})) - w(\delta^{+}(\{j\})) + 2d_{i}y(I : \{j\}) = 2d_{i} \quad j \in J$$
(19)

$$w(\delta^+(\{i\})) + \sum d_j y_{ij} \le b_i z_i \quad i \in I$$
⁽²⁰⁾

$$w(\delta^{+}(\{i'\})) = Qx(\delta(\{i\})) \quad i' \in I'$$
(21)

$$w_{ij} + w_{ji} = Qx_{ij} \quad \{i, j\} \in \overline{E}$$

$$\tag{22}$$

$$w_{ii}, w_{ii} \ge 0 \quad \{i, j\} \in \overline{E}.$$

Capacity constraints both for vehicles and facilities are now implied by (19)–(23). Thus, a valid formulation for the CLRP is given by

$$\min\sum_{i\in I} f_i z_i + \sum_{e\in E} c_e x_e + 2\sum_{e\in \delta(I)} c_e y_e \tag{CF2}$$

subject to (1), (3)–(4), (6)–(9), (19)–(23).

i∈I

Baldacci et al. [14] proved that the following flow inequalities (FI) are valid for the two-index two-commodity flow formulation of the CVRP:

$$(Q - d_j)w_{ij} - d_jw_{ji} \ge 0 \quad \{i, j\} \in \overline{E}$$

$$(24)$$

$$(Q-d_i)w_{ii} - d_iw_{ij} \ge 0 \quad \{i,j\} \in \overline{E}.$$
(25)

It is straightforward to verify that they are also valid for the CLRP. As stated by the following proposition, they also imply the following *y*-generalized large multistar inequalities (*y*-GLM),

Proposition 2.1. Let $S \subseteq J$ be a set of customers. The following y-generalized large multistar inequalities (y-GLM) are implied by formulation (CF2) when augmented with the flow inequalities (FI):

$$x(\delta(S)) + 2\sum_{j \in S} \frac{d_j}{Q} y(I:\{j\}) \ge \frac{2}{Q} \left(d(S) + \sum_{\substack{h \in S \\ j \notin S}} d_j x_{hj} \right).$$

$$(26)$$

Proof. See the Appendix.

These inequalities generalize and dominate the following generalized large multistar inequalities (GLM) proposed by Fisher [15] and Gouveia [16] for the CVRP:

$$x(\delta(S)) + 2y(I:S) \ge \frac{2}{Q} \left(d(S) + \sum_{\substack{h \in S \\ j \notin S}} d_j x_{hj} \right) \quad S \subseteq J.$$

$$(27)$$

The dominance comes directly from the coefficients d_j/Q multiplying the terms $y(l : \{j\})$ in the *y*-GLM which are replaced by 1 in the GLM.

2.4. A three-index two-commodity flow formulation

Let us consider the three-index vehicle-flow formulation (VF3). As for the previous formulation, we consider the augmented graph \overline{G} and we use variables w_{hj}^i , w_{jh}^i for the flow traversing edge $\{h, j\}$ from facility i and for the remaining capacity in the vehicle, respectively. We keep variables y_{ij} for single-customer routes. Note that the new formulation, like the previously introduced two-index commodity-flow formulation, introduces symmetries because each path can be performed in two directions. For a facility $i \in I \cup I'$ and a node subset $U \subseteq \overline{V}$ we denote $w^i(\delta^+(U)) = \sum_{u \in U, v \notin U} w_{uv}^i$, $w^i(\delta^-(U)) = \sum_{u \in U, v \notin U} w_{vu}$. Formulation (VF3) can thus be augmented by adding these variables and the following set of constraints:

$$w^{i}(\delta^{-}(\{j\})) - w^{i}(\delta^{+}(\{j\})) + 2d_{j}y_{ij} = 2d_{j}u_{ij} \quad i \in I, j \in J$$
(28)

$$w^{i}(\delta^{+}(\{i\})) + \sum_{i \in I} d_{j} y_{ij} \le b_{i} z_{i} \quad i \in I$$

$$\tag{29}$$

$$w^{i}(\delta^{+}(\{i'\})) = Qx^{i}(\delta(\{i\})) \quad i' \in I'$$
(30)

$$w_{hj}^{i} + w_{jh}^{i} = Q x_{hj}^{i} \quad i \in I, \{h, j\} \in \overline{E}$$

$$(31)$$

$$w_{hj}^{i}, w_{jh}^{i} \ge 0 \quad i \in I, \{h, j\} \in \overline{E}.$$
 (32)

The new formulation for the CLRP is the following

$$\min \sum_{i \in I} f_i z_i + \sum_{i \in I} \sum_{e \in E} c_e x_e^i + 2 \sum_{i \in I} \sum_{j \in J} c_{ij} y_{ij}$$
(CF3)

subject to (10), (13)–(18), (28)–(32).

Note that the following disaggregated flow inequalities (DFI) are valid for this formulation

$$(Q - d_j)w_{hj}^{l} - d_jw_{jh}^{l} \ge 0 \quad i \in I, \{h, j\} \in E$$
(33)

$$(Q - d_h)w_{ih}^i - d_h w_{hi}^i \ge 0 \quad i \in I, \{h, j\} \in \overline{E}.$$
(34)

As a consequence of the extra variables added with respect to the two-index two-commodity flow formulation, this one also implies the following *y*-location routing generalized large multistar inequalities (*y*-LRGLM),

Proposition 2.2. Let $S \subseteq J$ be a subset of customers and let $H \subset I$ be a subset of facilities. The following *y*-location routing generalized large multistar inequalities (*y*-LRGLM) are implied by formulation (CF3) plus the disaggregated flow inequalities (DFI).

$$x^{I\setminus H}(\delta(S)) + 2\sum_{j\in S} \frac{d_j}{Q} y(I\setminus H:\{j\}) \ge \frac{2}{Q} \left(\sum_{i\in I\setminus H} \sum_{j\in S} d_j u_{ij} + \sum_{\substack{h\in S\\j\notin S}} d_j x_{hj}^{I\setminus H} \right).$$
(35)

Proof. See the Appendix.

Remark 1. Note that the particular case $H = \emptyset$ corresponds to the *y*-GLM (26).

Table 1 Data associated with the example, where 0 = 13.

÷.					
п	p_x	p_y	d	f	b
1	20	68		180	26
2	84	28		185	26
2 3	1	55	2		
4	43	1	3		
5	65	18	13		
6	16	99	8		

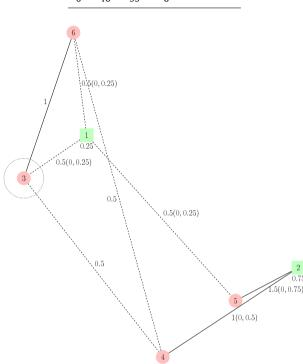


Fig. 1. Fractional solution of (VF2) violating *y*-GLM by 0.19 with z = 561.3.

2.5. An illustrative example

In this section we illustrate, by means of an example, the potential strength of the formulations introduced as well as that of the two classes of multistar inequalities that are valid for the two-index and the three-index formulations, respectively. We have constructed a small instance containing four customers and two facilities. The data associated to this instance is detailed in Table 1. In this table, columns labeled p_x and p_y represent the coordinates in the cartesian plane. The column labeled *d* represents the demand of the customer nodes. Columns labeled *f* and *b* represent the fixed cost and the capacity of each facility, respectively. The vehicle capacity is set to 13 units, and the distances between each pair of points *u*, *v* are computed as [euc(u, v)], where *euc* is the Euclidean distance between the two points, and $\lceil x \rceil$ is the nearest integer not smaller than *x*.

We have solved the LP relaxation of each of the four formulations on this instance, as follows. The LP relaxation of formulation (VF2) is explicitly solved by adding all possible capacity cuts (2), facility capacity inequalities (5) and chain barring constraints (6). Fig. 1 shows the fractional solution obtained. The customers surrounded by dotted circles represent those contributing to the violation of a *y*-GLM (26). The fractional values taken by the edge variables x_e are also reported, and for the edges $e \in \delta(I)$ we put in parentheses the values taken by each variable x_e , y_e separately. The labels below the facility nodes represent the fractional values of the *z* variables. Formulation (CF2) is then considered. We also add constraints (2), (5) and (6). As shown in Fig. 2, the fractional solution obtained provides a stronger lower bound when compared to the solution of problem (VF2). We then consider formulation (VF3) also strengthened by constraints (2), (5) and (6), which is shown to provide a stronger bound than the original two-index vehicle-flow formulation but a weaker bound than the two-index commodity-flow formulation. Indeed, it is not possible to establish a dominance between this formulation and the two-index commodity-flow formulation. The fractional solution plotted in Fig. 3 illustrates the solution obtained along with a violated *y*-LRGLM (35), in which the customers surrounded by circles represent the set *S* and the facilities surrounded by circles represent the set *H* in (35). Finally, we consider formulation (CF3) strengthened by constraints (2), (5) and (6). This

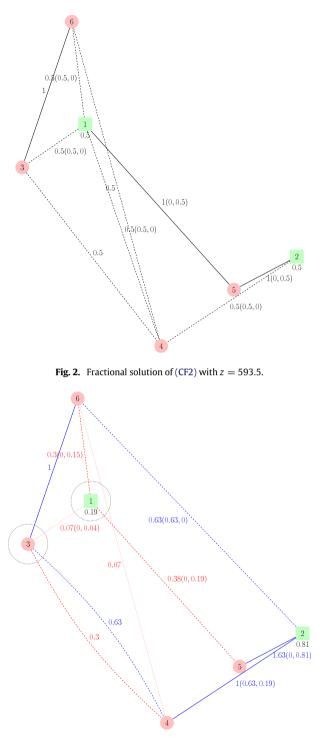


Fig. 3. Fractional solution of (VF3) violating *y*-LRGLM by 0.14 with z = 587.

time, as shown in Fig. 4, the lower bound associated with this formulation not only dominates the three other formulations, but it also corresponds to an optimal integer solution of the CLRP.

3. Valid inequalities

In this section we consider several families of valid inequalities that can be used to strengthen the LP relaxation of the previous formulations. We first describe known inequalities and then introduce new families of valid inequalities.

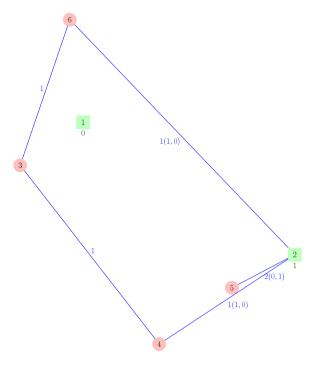


Fig. 4. Fractional solution of (CF3) with z = 594.

3.1. Known valid inequalities

In this subsection we describe valid inequalities that are already known for the CLRP. These include constraints for the CVRP such as framed capacity inequalities (FrCI), strengthened comb inequalities (SCI), multistar inequalities (MSI), hypotour inequalities (HYP), *y*-capacity cuts (*y*-CC), strengthened facility capacity inequalities (SFCI), co-circuit constraints (CoCC) and facility degree constraints (FDC). For details on each of these inequalities we refer to Lysgaard et al. [17] and to Belenguer et al. [3].

3.1.1. Inequalities for the CVRP

If nodes in *I* are contracted into a single node, the resulting problem can be seen as a CVRP instance. If a cut valid for the CVRP is such that the coefficients of the edges joining the depot to customers do not vary with the depot (as the distance, for instance), this cut remains valid for the CLRP by considering this contracted graph. This is the case for all of the known valid inequalities, in particular, strengthened comb inequalities, multistar inequalities, generalized large multistar inequalities, framed capacity inequalities and hypotour inequalities [17]. We add them all except for the generalized large multistar inequalities which are replaced by the *y*-GLM (26).

3.1.2. y-capacity cuts

Let us consider constraints (2) for a given customer set *S*. Additionally, assume that we are given a customer subset *S'* satisfying $r(S \setminus S') = r(S)$. The following constraint introduced by Belenguer et al. [3] and called *y*-capacity cut or simply *y*-CC, is valid for the CLRP and dominates (2):

(36)

$$x(\delta(S)) + 2y(I:S \setminus S') \ge 2r(S).$$

These inequalities were introduced and proved to be valid by Belenguer et al. [3].

3.1.3. Strengthened facility capacity inequalities

For a given facility set I', let us denote $b(I') = \sum_{i \in I'} b_i$. Belenguer et al. [3] proposed the following two strengthenings for inequalities (5). Let $S \subseteq J$ and $i \in I$ be as in inequalities (5). Let $I' \subset I$ be a subset of facilities such that $i \in I'$. If a subset $S' \subset S$ is such that $d(S \setminus S') > b(I')$ then the following strengthened facility capacity inequality (SFCI) is valid for the CLRP:

$$x((I \setminus I') \cup \overline{S} : S) + 2y(I \setminus I' : S \setminus S') \ge 2.$$

$$(37)$$

Let $r(S, I') = \lceil (d(S) - b_{I'})/Q \rceil$ be a lower bound on the number of vehicles needed to serve the demand of customers in *S* from facilities other that those in *I'*. Note that although $r(\cdot)$ and $r(\cdot, \cdot)$ represent different quantities, the overloaded

notation satisfies $r(S, \emptyset) = r(S)$ for every $S \subseteq J$. The following effective SFCI (ESFCI) is valid for the CLRP:

$$x((I \setminus I') \cup S : S) + 2y(I \setminus I' : S) \ge 2r(S, I' \setminus \{i\}) + 2z_i(r(S, I') - r(S, I' \setminus \{i\})).$$
(38)

These inequalities were introduced and shown to be valid by Belenguer et al. [3].

3.1.4. Co-circuit constraints

The co-circuit constraints (CoCC) were originally introduced by Belenguer et al. [3]. They state that the graph resulting from the deletion of the *y* variables must still have an even number of edges. They can be written as

$$x(\delta(S) \setminus F) \ge x(F) - |F| + 1 \tag{39}$$

for $S \subseteq J$, $F \subseteq \delta(S)$ and |F| odd.

3.1.5. Facility degree constraints

The facility degree constraints (FDC) were introduced by Belenguer et al. [3] and are valid given that the routing costs satisfy the triangle inequality. They state the sub-optimality of solutions in which two or more vehicles serve a given set of customers if these customers can be served by fewer vehicles (thus saving routing costs). For single-customer routes they can be written as

$$y(i:S) \le z_i \tag{40}$$

 $\forall S \subseteq J$ such that $d_h + d_j \leq Q$, $\forall h \neq j \in S$, $\forall i \in I$. For general routes, they can be written as

$$2y(i:S) + x(i:S) + x(E(S)) \le 2z_i + |S| - 1$$
(41)

 $\forall i \in I, \forall S \subseteq J, r(S) = 1.$

3.2. New valid inequalities

In this subsection we introduce new families of valid inequalities for the CLRP. These include strengthened versions of the SFCI, ESFCI, location-routing comb inequalities (LRCOMB), location-routing generalized large multistar inequalities (LRGLM) and flow-assignment inequalities (FAI), all of which are valid for the two-index formulations and by extension for the three-index formulations as well. Moreover, we strengthen some of these inequalities for the case of the three-index formulations, and add some novel classes of inequalities that cannot be derived from the former.

3.2.1. Flow-assignment inequalities

It is easy to verify that the following inequalities are valid for the two-index and three-index commodity-flow formulations, respectively:

$$w_{ij} + w_{ji} \le Q \quad \{i, j\} \in \overline{E}$$

$$\tag{42}$$

$$w_{ii}^l + w_{ii}^l \le Q \quad l \in I, \{i, j\} \in \overline{E}.$$

$$\tag{43}$$

They can be strengthened as a consequence of the following two observations. First, for every edge $e = \{i, j\} \in E$, at least one node *i* or *j* belongs to *J*. For that node, say *j*, it cannot happen at the same time that edge $\{i, j\}$ is used by a vehicle serving two or more customers and *j* is served by a single-customer route. Thus, the following flow-assignment inequalities (FAI) are valid for the CLRP:

$$x_{ij} + y(l : \{j\}) \le 1 \quad j \in J, \{i, j\} \in E.$$
(44)

$$w_{ij} + w_{ji} + Qy(I : \{j\}) \le Q \quad j \in J, \{i, j\} \in \overline{E}.$$
(45)

$$x_{ij}^{l} + y_{lj} \le u_{lj} \quad l \in I, j \in J, \{i, j\} \in E.$$
(46)

$$w_{ii}^{l} + w_{ji}^{l} + Qy_{lj} \le Qu_{lj} \quad l \in I, j \in J, \{i, j\} \in \overline{E}.$$
(47)

In the case of the three-index formulations, constraints (46)-(47) impose a strong relationship between the flow variables and the assignment variables. Indeed, if a customer is not assigned to a given facility, then all the flow variables associated to this facility and linked to that customer are automatically set to 0.

3.2.2. Disaggregated co-circuit constraints

The co-circuit constraints (39) ensure that an even number of edges will traverse a given customer subset $S \subseteq J$. This is in particular valid when restricted to the edges used by some facility. Thus, for the particular case of the three-index

formulations the following disaggregated co-circuit constraints (DCoCC) are valid for the CLRP:

$$x^{i}(\delta(S) \setminus F) \ge x^{i}(F) - |F| + 1 \quad i \in I, S \subseteq J, F \subset \delta(S), |F| \text{ odd.}$$

$$\tag{48}$$

Proposition 3.1. Constraints (48) are valid for the CLRP.

Proof. See the Appendix.

3.2.3. Disaggregated facility degree constraints

Using the same reasoning as for the CoCC, the facility degree constraints (41) also have their disaggregated counterpart. Indeed, given that the routing costs satisfy the triangle inequality, the following inequalities are valid for the three-index formulations of the CLRP:

$$x(i:S) + 2y(i:S) + x^{i}(E(S)) \le \sum_{j \in S} u_{ij} + z_{i} \quad i \in I, S \subseteq J, d(S) \le Q.$$
(49)

Proposition 3.2. Constraints (49) are valid for the CLRP.

Proof. See the Appendix.

3.2.4. Strengthened facility capacity inequalities

Let us consider inequalities (37) for given $S \subseteq J$ and $I' \subseteq I$. If $S' \subset S$ is such that $r(S \setminus S', I') = r(S, I')$ then we have:

.

$$x((I \setminus I') \cup S : S) + 2y(I \setminus I' : S \setminus S') \ge 2r(S, I').$$

$$(50)$$

Proposition 3.3. Constraints (50) are valid for the CLRP.

Proof. See the Appendix.

As these constraints dominate (37), we will now refer to these inequalities as SFCI. These constraints are valid for all the formulations studied in this paper. However, for the three-index case they can be strengthened to the following constraints:

$$x^{l\setminus l'}(\delta(S)) + 2y(l\setminus l':S\setminus S') \ge 2r(S,l').$$
(51)

3.2.5. Effective strengthened facility capacity inequalities

Let us consider constraints (38) for S, I' and $i \in I'$. Assume that $S' \subseteq S$ is such that $r(S \setminus S', I') = r(S, I')$ and $r(S \setminus S', I' \setminus \{i\}) = r(S, I' \setminus \{i\})$. Then, the following inequality is valid for the CLRP and dominates (38):

$$x((I \setminus I') \cup \overline{S} : S) + 2y(I \setminus I' : S \setminus S') \ge 2r(S, I' \setminus \{i\}) + 2z_i(r(S, I') - r(S, I' \setminus \{i\})).$$

$$(52)$$

As this inequality dominates (38), we will refer to it as the ESFCI.

Proposition 3.4. Constraints (52) are valid for the CLRP.

Proof. See the Appendix.

. . . /

Just as with the SFCI, for the three-index case these inequalities can be strengthened to the following set of inequalities

$$x^{l/l'}(\delta(S)) + 2y(l \setminus l' : S \setminus S') \ge 2r(S, l' \setminus \{i\}) + 2z_i(r(S, l') - r(S, l' \setminus \{i\})).$$
(53)

Remark 2. Constraints SFCI and ESFCI do not dominate each other. Moreover, we have found that their impact is complementary. When the solution of the current LP relaxation has fractional *z*-values, the ESFCI inequalities tend to improve the lower bound more significantly than do the SFCI. This often occurs in nodes close to the root of the tree, before the branching process finishes fixing the *z* variables. Deeper in the tree, constraints SFCI start having a more important impact since the sets *S'* associated to these constraints are in general larger than those of the ESFCI. Because of this, at every node of the tree we separate constraints ESFCI for facilities *i* such that the value of z_i lies in the interval (0, 0.85] and constraints SFCI for every *i* such that z_i lies in the interval (0.75, 1.0].

3.2.6. Location-routing comb inequalities

Comb inequalities were developed by Chvátal [18] for the symmetric traveling salesman problem (STSP) and have since then received considerable attention in the literature [19,20,17]. In particular, stronger versions have been proposed for

the CVRP that take advantage of the vehicle capacities. In what follows we develop a new family of inequalities that are shown to be valid for the CLRP and include some of the earlier inequalities as special cases. Let sets $H \subseteq V$ (the *handle*), $\Pi = (T_i^{1})_{i=1}^{s_1} \cup (T_i^{2})_{i=1}^{s_2} \subseteq \mathcal{P}(V)$ (the *teeth*) be such that

 $\begin{array}{ll} (\mathrm{i}) & |H \cap T| \geq 1 \, T \in \Pi \\ (\mathrm{ii}) & |T \setminus H| \geq 1 \, T \in \Pi \\ (\mathrm{iii}) & |T \cap U| = 0 \, T, \, U \in \Pi \\ (\mathrm{iv}) & |H \cap I| = 0 \\ (\mathrm{v}) & |T_j^1 \cap I| \geq 1 \, 1 \leq j \leq s_1 \\ (\mathrm{vi}) & |T_j^2 \cap I| = 0 \, 1 \leq j \leq s_2. \end{array}$

For notational simplicity, for every k, j we denote $S_j^k = T_j^k \cap J$. If k = 1, we also denote $I_j = T_j^1 \cap I$. Let $s'_1 < s_1$ and suppose that for each $j \in \{1, ..., s'_1\}$ we also distinguish a special facility $i_j \in I_j$ that we call *effective*. For every set $U \subseteq V = I \cup J$ let us denote

$$\bar{x}(E(U)) = \begin{cases} x(E(U)) & \text{if } U \cap I = \emptyset \\ x(E(U \setminus I)) + x(U \cap I : U \setminus I) + 2y(U \cap I : U \setminus I) & \text{if } U \cap I \neq \emptyset \end{cases}$$

Let $\alpha \bar{x} = \bar{x}(E(H)) + \sum_{k=1}^{2} \sum_{j=1}^{s_k} \bar{x}(E(T_j^k))$ and define the following constants:

$$\widehat{r}(H, T_j^k) = \begin{cases} r(S_j^1, I_j \setminus \{i_j\}) + r(S_j^1 \setminus H, I_j \setminus \{i_j\}) + r(S_j^1 \cap H) & \text{if } k = 1, 1 \le j \le s_1' \\ r(S_j^1, I_j) + r(S_j^1 \setminus H, I_j) + r(S_j^1 \cap H) & \text{if } k = 1, s_1' < j \le s_1 \\ r(S_j^2) + r(S_j^2 \setminus H) + r(S_j^2 \cap H) & \text{if } k = 2, 1 \le j \le s_2 \end{cases}$$
(54)

$$\Lambda(H, T_j^1) = r(S_j^1, I_j \setminus \{i_j\}) + r(S_j^1 \setminus H, I_j \setminus \{i_j\}) - r(S_j^1, I_j) - r(S_j^1 \setminus H, I_j) \quad 1 \le j \le s_1$$
(55)

$$\widehat{r}(H,\Pi) = \sum_{k=1,2} \sum_{1 \le j \le s_k} \widehat{r}(H,T_j^k).$$
(56)

If $\Lambda(H, T_j^1)$ is even for every $1 \le j \le s'_1$ and $\hat{r}(H, \Pi)$ is odd, the associated location-routing comb inequality (LRCOMB) is

$$\alpha \bar{x} - \frac{1}{2} \left[\sum_{1 \le j \le s_1} \left(x(I_j : J) + 2y(I_j : J) \right) + \sum_{1 \le j \le s_1'} z_{i_j} \Lambda(H, T_j^1) \right] \le |H| + \sum_{k=1}^2 \sum_{j=1}^t |S_j^k| - \left\lceil \frac{1}{2} \widehat{r}(H, \Pi) \right\rceil.$$
(57)

Proposition 3.5. The location-routing comb inequality (57) is valid for the CLRP.

Proof. See the Appendix.

Remark 3. For the sake of clarity, we have assumed that s_1 , $s_2 > 0$. Indeed, it is possible to omit this assumption and obtain the associated LRCOMB as a consequence.

Remark 4. The interest of considering $s'_1 < s_1$ is the following. When a certain location variable z_j assumes a value close to 1, the condition " $\Lambda(H, T_j^1)$ is even" can be relaxed without significantly affecting the violation of a comb inequality. By proceeding in this way, it might be easier to find a violated comb inequality than if the condition " $\Lambda(H, T_j^1)$ is even" is imposed for all facilities involved in the constraint.

3.2.7. Location-routing generalized large multistar inequalities

We now introduce a new class of location-routing generalized large multistar inequalities that are valid for the twoindex vehicle-flow formulation and that cannot be derived from inequalities (35). For given $I' \subset I$, $S \subseteq J$, and $j \notin S$, define $\eta(I', S, j) = x(S : j) + 1/2x(I' : \{j\}) + y(I' : \{j\})$. The following location-routing generalized large multistar inequality (LRGLM) is valid for the two-index vehicle-flow formulation:

$$x((I-I')\cup\overline{S}:S) + 2y(I-I':S) \ge \frac{2}{Q} \left(d(S) - b(I') + \sum_{j \notin S} d_j \eta(I',S,j) \right).$$
(58)

The validity of constraints (58) is a consequence of the following lemma and proposition.

Lemma 3.6. Let $I' \subset I$, $S \subseteq J$. Let $W_{I'}$ be the set of customers that are served from facilities in I', and $T \subseteq \overline{S} \cap W_{I'}$. Then $x(E(S)) + 1/2x(I':S) + y(I':S) \leq |S| - \frac{1}{0}(d(S \cup T) - b(I'))$.

Proof. See the Appendix.

Proposition 3.7. Constraint (58) is valid for the CLRP.

Proof. See the Appendix.

Remark 5. A stronger valid inequality can be obtained by replacing the right-hand side of constraint (58) by

$$\frac{2}{Q}\left(d(S) - \sum_{i \in I'} b_i z_i + \sum_{j \notin S} d_j \eta(I', S, j)\right).$$
(59)

4. Separation algorithms

In this section we describe the separation algorithms that we use to identify violated valid inequalities from the families introduced in Section 3. We begin by introducing a general cut lifting heuristic that takes advantage of the particular underlying structure of some inequalities, decomposing the separation problem into two easier subproblems that are solved sequentially. Then, we present the different separation algorithms for the inequalities presented in the paper. They include some exact separation algorithms based on maximum flow computations as well as connected components or shrinking heuristics. We make use of the CONCORDE Library [21] to solve the maximum flow problems as well as the connected component problems, and the COMBO algorithm [22] for solving 0–1 knapsack problems.

4.1. A cut lifting heuristic

In this section we describe a general separation algorithm that takes advantage of the special structure of some families of valid inequalities. Let us consider a polytope $\mathcal{X} = \{x \in \mathbb{R}_n, Ax \leq b\}$ and denote by $\mathcal{Y} = conv(\mathcal{X} \cap \mathbb{Z}_n)$ the convex hull of the integer points of \mathcal{X} . Given a function $f : \mathbb{R}_n \to \mathbb{R}$ and a scalar $g \in \mathbb{R}$, we say that the tuple (f, g) is a valid inequality for \mathcal{Y} if $f(x) \leq g$ for every $x \in \mathcal{Y}$. Given two functions $f : \mathbb{R}_n \to \mathbb{R}$ and $h : \mathbb{R}_n \to \mathbb{R}$ let us denote by [f + h] the function [f + h](x) = f(x) + h(x). Assume that we are given a family of valid inequalities for \mathcal{Y} , $\mathcal{F} = \{([\alpha_j + \beta_{jk}], \gamma_j) : j = 1, \dots, \mathcal{J}, k = 1, \dots, \mathcal{K}_j\}$ with $\beta_{jk}(\cdot) \geq 0$ for all j, k. Now, assume that the family $\mathcal{F}_1 = \{(\alpha_j, \gamma_j) : j = 1, \dots, \mathcal{J}\}$ is easy to separate, in the sense that for any $\epsilon > 0$ and $x \in \mathcal{X}$ the decision problem

$$\exists j \in \{1, \dots, \mathcal{J}\} \text{ such that } \alpha_j(x) > \gamma_j - \epsilon \tag{P_1}$$

is easy to solve. Assume that for given $j \in \{1, ..., \mathcal{J}\}$ and $x \in \mathcal{X}$, the problem

$$\max_{k} f(k) = \beta_{jk}(x)$$
s.t. $k \in \mathcal{K}_{j}$
(P₂)

is easy to solve also, or that a good lower bound can be computed efficiently. Thus, given $x \in \mathcal{X}$, the following heuristic aims to find a valid cut $([\alpha_i + \beta_{ik}], \gamma_i) \in \mathcal{F}$ that is violated by x:

- (i) Fix $\epsilon > 0$ and use separation procedures for problem (P_1) in order to find one or more *j*'s such that $\alpha_j(x) > \gamma_j \epsilon$. We say that we find an $\epsilon \mathcal{F}_1$ cut.
- (ii) For every *j* found in (i) solve problem (P_2), obtaining *k*. If $\alpha_j(x) + \beta_{jk}(x) > \gamma_j$ then a violated inequality has been identified.

This procedure, although not exact, decomposes the problem into two easier subproblems and, as we will see later, can take advantage of known separation algorithms for related families of inequalities. We will see that problem (P_2) usually corresponds to solving a 0–1 knapsack problem. This problem is weakly NP-hard and efficient exact algorithms have been proposed.

4.2. CVRP inequalities

For the CVRP inequalities we make use of the separation algorithms developed by Lysgaard et al. [17] and which are available on the following website http://www.hha.dk/~lys.

4.3. y-capacity constraints

We use the cut lifting heuristic described in Section 4.1 to exploit the well-known separation algorithms for the capacity constraints of the CVRP. In fact, problem (P_1) corresponds to the separation of the CC. Assume that a set *S* has been found that solves the ϵ -CC separation problem. Problem (P_2) then aims to find a subset $S' \subseteq S$ such that the quantity y(I : S') is maximum while respecting the constraint $r(S \setminus S') = r(S)$. This problem can be written as the following 0–1 knapsack

problem:

$$\max_{\mu} \sum_{j \in S} \mu_j y(I:j)$$

s.t.
$$\sum_{j \in S} d_j \mu_j \leq \begin{cases} d(S) - Q(r(S) - 1) - 1 & \text{if } d(S) \not\equiv 0 \pmod{Q} \\ 0 & \text{otherwise} \end{cases}$$
$$\mu \in \{0, 1\}^{|S|}.$$

In our implementation, we have modified the code of Lysgaard et al. [17] to find ϵ -CC.

4.4. Strengthened facility capacity inequalities

We introduce separation algorithms for the separation of the SFCI (50). Note that as for the three-index case the inequalities (51) dominate (50), so the separation algorithms for the latter can in fact be safely used as heuristics. The separation for SFCI constraints (50) is performed in three stages. First, we obtain candidate sets *S* and facilities $i \in I$ by solving the separation problem for the particular case of |I'| = 1, |S'| = 0. We refer to these specific constraints as the Basic FCI (BFCI). Note that these constraints are enough to ensure the feasibility of solutions. For each pair of candidate sets *S* and $I' = \{i\}$, we use a greedy heuristic to enlarge the set I', and at every iteration in which I' is enlarged, we compute the set $S' \subset S$ that maximizes the quantity y(I', S') and such that $r(S, I') = r(S \setminus S', I')$. This last problem corresponds to a 0–1 knapsack problem with item sizes $(d_j)_{j\in S}$, weights $(y(I', \{j\}))_{j\in S}$ and knapsack capacity of either d(S) - b(I') - Q(r(S, I') - 1) - 1 if $d(S) - b(I') \neq 0 \pmod{Q}$ or 0 otherwise. This procedure is an application of the cut lifting heuristic described in Section 4.1, in which the subproblem corresponds to the described knapsack problem. We now describe the separation routine for generating the candidate sets *S* and $\{i\}$. To reduce the size of the support graph in the larger instances, we have also implemented a shrinking algorithm which is described in the Appendix. We have implemented a shrinking heuristic, a connected component heuristic and an exact routine for the fractional case based on a series of min-cut computations, all of which are applied in the following order:

- (i) Start applying the shrinking routine. Every time that two customers are chosen for shrinking, the shrinking heuristic is applied to these customers.
- (ii) If the shrinking process is completed and the shrinking routine is not able to find a violated BFCI we run a connected component heuristic over the connected components of the shrunk graph.
- (iii) If none of the above procedures is able to find a violated BFCI, we solve a polynomial number of min-cut problems over the shrunk graph.

We now present in detail each of the heuristic separation procedures mentioned above.

4.4.1. Shrinking heuristic

During the execution of the shrinking routine (described in the Appendix), we check at every iteration of the algorithm if two given super-customers $h, j \in J_S$ violate a BFCI, i.e., if $\omega_{hj}^* + \frac{1}{2}\omega^*(i : \{h, j\}) + \phi^*(i : \{h, j\}) > 2 - r(\{h, j\}, \{i\})$ for some $i \in I$. If this is the case, a violated inequality is obtained. Otherwise, we continue shrinking.

4.4.2. Connected component heuristic

Given a family of weights $(x'_e)_{e \in E}$, let $G_{x'} = (V, E_{x'})$ be the graph induced by the edges of *E* with strictly positive weights x'_e . The connected component heuristic works under the principle that if a violated BFCI exists associated to a facility *i*, then there is one contained in one of the connected components of the graph $G_{x'}$ (see Lemma 4.1), with x' defined as follows:

$$x'_{e} = \begin{cases} x^{*}_{e} + 2y^{*}_{e} & \text{if } e \in \delta(I) \\ x^{*}_{e} & \text{otherwise.} \end{cases}$$
(60)

Lemma 4.1. Let $i \in I$ be a facility, and let $S \subseteq J$ be a disconnected (with respect to x') customer subset. Without loss of generality assume that S_1, S_2 is a partition of S such that both S_1 and S_2 satisfy the CC constraints (2). Then, if (i, S) defines a violated BFCI, (i, S_1) or (i, S_2) define another BFCI cut with a stronger violation as measured by the difference between the right-hand side and left-hand side of constraint (50) evaluated in vectors (x^*, y^*).

The description of the algorithm is as follows. We start by looking at the connected components of the graph $G_{x'}$ (we make sure that connected components of $G_{x'}$ will satisfy constraints CC during their separation). Let S_k , I_k be the customers and facilities belonging to the *k*th connected component, for $k = 1, ..., \Gamma$. Then, for every *k* and for every $i \in I_k$ we set $S_k^i = S_k \setminus \{h : y_{lh}^* = 1, l \neq i\}$, and we iteratively check whether the pair (i, S_k^i) violates a BFCI or not. If it does, we have identified a violated inequality. Otherwise we choose $j \in S_k^i$ such that the quantity $x^*(S_k^i \setminus \{j\} : j) + 1/2x_{ij}^* + y_{ij}^* + r(S_k^i, \{i\}) - r(S_k^i \setminus \{j\}, \{i\})$ is minimum and we remove it from S_k^i , repeating this procedure as long as we do not find a violated cut and $S_k^i \neq \emptyset$.

4.4.3. Exact separation of fractional BFCI's

The problem of finding a violated fractional BFCI can be formulated as the solution of |I||J| minimum {*s*, *t*}-cut problems as follows. First, fix a facility $i \in I$ and a customer $j \in J$ and consider the graph G'(V', A') obtained from G(V, A) after deleting node *i* and contracting nodes in $I \setminus \{i\}$ in a single super node *s*. Define the weight of the new edges {*h*, *k*} $\in A'$, *h* < *k* as

$$x'_{hk} = \begin{cases} \sum_{l \in l \setminus \{i\}} (x^*_{lk} + 2y^*_{lk}) - 2d_k/Q & \text{if } h = s \\ x^*_{hk} & \text{if } h \neq s. \end{cases}$$

Although there are negative weight edges, the problem of finding a minimum $\{s, j\}$ -cut can still be solved in polynomial time as pointed out by McCormick et al. [23]. Obviously there exists an s - j cut in the modified graph of capacity smaller than $-2b_i/Q$ for some $i \in I, j \in J$ iff there exists a violated fractional BFCI.

4.5. Effective strengthened facility capacity inequalities

Analogously to the SFCI, note that for the three-index case, the separation procedures for constraints (52) can be safely used as heuristics for separating constraints (53). The separation of the ESFCI (52) is performed in an analogous way to the SFCI. In a first stage, we obtain candidate sets *S* and $I' = \{i\}$ by solving the separation algorithms for the EBFCI, that correspond to the particular case of ESFCI when |I'| = 1, |S'| = 0. For every candidate pair *S*, $I' = \{i\}$, we enlarge the set *I'* in a greedy way and after every extension we compute the set *S'* that maximizes the quantity y(I', S') and such that $r(S, I') = r(S \setminus S', I' \setminus \{i\}) = r(S \setminus S', I' \setminus \{i\})$. Again, this problem corresponds to a 0–1 knapsack problem and is a direct application of the cut lifting heuristic. The separation algorithms for the EBFCI are completely analogous to those used for the BFCI and for the sake of brevity we will omit the remaining details.

Remark 6. Note that the safe shrinking result for the BFCI described in the Appendix is also safe for the separation of the EBFCI. In fact, one can take advantage of this observation and shrink the graph just once.

4.6. Co-circuit constraints

We have implemented two heuristic procedures and an exact algorithm based on the computation of a minimum-cut tree. Note that for a given set *S*, the computation of the set *F* such that the left-hand side of constraint (39) is minimum can be done in linear time by defining $F = \{e \in \delta(S) : x_e \leq 1/2\}$. If |F| is even, then we either add to or remove from *F* an edge in $\delta(S)$ minimizing the increase of the left-hand side of (39). The first heuristic checks, for every customer $j \in S$ if the corresponding co-circuit constraint is violated for $S = \{j\}$. If we do not find any cut, we compute the blocks (2-connected components) of the graph $G_{1/2}$ induced by the edges $\{e \in E : \epsilon \leq x_e \leq 1 - \epsilon\}$ and whose weights are taken as $w_e = \min\{x_e, 1 - x_e\}$ (for this, we have taken $\epsilon = 10^{-5}$). If this procedure also fails, then we solve the separation of the blossom inequalities by computing a minimum-cut tree on the graph $G_{1/2}$ using the Gomory-Hu algorithm [24]. We take as candidate handles the cuts induced by the edges of this tree. The first heuristic and the exact separation are done as suggested by Belenguer et al. [3], while the idea of considering the blocks of the graph as candidate handles has been successfully implemented into the separation of blossom inequalities in the CONCORDE solver for the TSP [21]. The separation of the DCoCC is performed in an analogous way to the CoCC and, for the sake of brevity, we omit the details.

4.7. Facility degree constraints

Constraints (40) are not dynamically added but rather included at the beginning of the algorithm for the set J_Q built as follows. Let $J_Q = \emptyset$ and let V be the set containing the customers in J sorted by non-decreasing demands. Pick the first customer $v \in V$ and check if $d_v + d_j \leq Q$ for all $j \in J_Q$. If that is the case, then add v to J_Q , remove v from V and continue. If not, then stop. This way of constructing the set J_Q generalizes the approach of Belenguer et al. [3] in which J_Q is restricted to contain customers whose demands are $\leq Q/2$ by adding the possibility of adding one more customer.

For the separation of constraints (41) (respectively (49)) we have implemented two heuristics. First, we fix $i \in I$ and set $S = \emptyset$. Iteratively we enlarge set S by adding the customer $j \notin S$ that maximizes the quantity $2y_{ij}^* + x_{ij}^* + x^*(S : j)$ (respectively $2y_{ij}^* + x_{ij}^{i*} + x^{i*}(S : j) - u_{ij}$). The algorithm terminates if either $d(S) \ge Q$ or a violated constraint (41) (respectively (49)) has been detected. If this fails, we verify the violation for every *y*-CC generated so far during the algorithm such that $d(S) \le Q$, just as performed by Belenguer et al. [3].

4.8. Path constraints

To separate constraints (6) we first shrink the graph using a safe shrinking routine described in the Appendix. Once the graph has been completely shrunk we find (if one exists) a violated constraint (6) using a greedy search heuristic or, in case the first fails, a series of min-cut computations, which yields an exact separation algorithm.

4.8.1. Greedy search heuristic

Because solving a max-flow problem can be time-consuming, we have implemented a greedy search heuristic that aims to find all the chains of length two or three in the shrunk graph. We simply verify for every pair or triplet of customers (in the shrunk graph) whether they define or not a violated PC.

4.8.2. Exact separation

We have implemented the separation routine introduced by Belenguer et al. [3] for the path constraints. In our implementation, the associated maximum-flow problems are solved on the shrunk graph obtained after applying the shrinking process described in the Appendix.

4.9. Location-routing comb inequalities

We present a tabu search algorithm for separating a subset of constraints LRCOMB in which $|T_j \cap I| \in \{0, 1\}$ for all *j*. Given a customer set *H* and *t* teeth $\Pi = (T_j)_{j=1}^t$ we call them a pseudo-comb if they satisfy conditions (iii)–(iv) of the definition of a comb, and $|T_j \cap I| \le 1$ for all $1 \le j \le t$. Our separation algorithm proceeds in three stages: (i) We search for ϵ -strengthened comb inequalities (SCI), obtaining candidate handles and teeth; (ii) We use a greedy heuristic that breaks intersections (teeth can intersect in a SCI) by deleting elements that appear in two or more teeth from those that make the violation the greatest. If all the depots appear in a tooth, we delete all these depots except the one with the greatest violation. This process is repeated as many times as needed in order to obtain a pseudo-comb; (iii) For every candidate pseudo-comb found after (i) and (ii), we proceed with the following tabu search heuristic.

Let us consider a pseudo-comb $C = (H, \Pi = (T_j)_{j=1}^t)$. Define v(C) equal to the difference between the left-hand side of (57) and the right-hand side of (57). If *C* is a valid comb, then v(C) represents the violation of the comb. Let us define the following additional notation. Given a Boolean statement $s \in \{true, false\}$ we let $\mathbb{1}_s$ be equal to 1 if s = true, and 0 otherwise. Let us define the pseudo-violation $\mu(C)$ equal to

$$\mu(\mathcal{C}) = v(\mathcal{C}) - \sum_{j=1}^{L} \left(\mathbb{1}_{H \cap T_j = \emptyset} + \mathbb{1}_{T_j \setminus H = \emptyset} + \mathbb{1}_{\Lambda(H, T_j) \text{ is odd}} \right) - \mathbb{1}_{\widehat{\tau}(H, \Pi) \text{ is even}}.$$

The idea of considering the pseudo-violation instead of just the violation is justified by the fact that our procedure passes through pseudo-combs. Let \mathcal{T} be the tabu list. A member l of \mathcal{T} has two components, say n(l) equal to a node and pos(l) equal to a position relative to the comb. Here pos(l) can take four values: $H \setminus \Pi, H \cap \Pi, \Pi \setminus H$ and $\overline{(H, \Pi)}$, where $\overline{(H, \Pi)}$ is the set containing all nodes not in the pseudo-comb (H, Π) . Constructed in this way, the goal of the list \mathcal{T} is to forbid the movement of a node n(l) to position pos(l) during a certain number of iterations.

Given a pseudo-comb $C = (H, \Pi = (T_j)_{j=1}^t)$ we consider several simple neighborhoods, all of which can be evaluated very quickly.

- *N*₁ Pick a customer *j* from $H \setminus \Pi$ and remove it from *C*. Add $(j, H \setminus \Pi)$ to *T*.
- *N*₂ Pick a customer *j* from $H \cap \Pi$ and remove it from *H*. Add $(j, H \cap \Pi)$ to *T*.
- *N*₃ Pick a customer *j* from $H \cap \Pi$ and remove it from Π . Add $(j, H \cap \Pi)$ to *T*.
- N_4 Pick a customer *j* from $\Pi \setminus H$ and remove it from *C*. Add $(j, \Pi \setminus H)$ to *T*.
- *N*₅ Pick a facility *i* from $\Pi \setminus H$ and remove it from *C*. Add $(i, \Pi \setminus H)$ to *T*.
- *N*₆ Pick a customer *j* from \overline{C} and add it to $H \setminus \Pi$. Add (j, \overline{C}) to *T*.
- *N*₇ Pick a customer *j* from $\Pi \setminus H$ and add it to *H*. Add $(j, \Pi \setminus H)$ to *T*.
- *N*₈ Pick a customer *j* from $H \setminus \Pi$ and add it to Π . Add $(j, H \setminus \Pi)$ to *T*.
- N_9 Pick a customer *j* from \overline{C} and add it to $\Pi \setminus H$. Add (j, \overline{C}) to *T*.
- *N*₁₀ Pick a facility *i* from \overline{C} and add it to $\Pi \setminus H$. Add (i, \overline{C}) to *T*.

The neighborhoods are sorted in such a way that removal and insertion movements are alternated. If, after inspecting some neighborhood, we obtain a pseudo-violation of value greater than the incumbent, we update the incumbent and restart. Otherwise, we continue with the next neighborhood. We have found convenient to start the next iteration inspecting the first neighborhood not inspected during the last iteration. If we finish inspecting all the neighborhoods without finding any pseudo-comb with value greater than the incumbent, we update it with the best movement found and restart. During the process we do not consider movements of nodes to a tabu position, thus decreasing the probability of cycling. Note also that for neighborhoods N₅ and N₁₀, the contribution to the pseudo-violation depends on whether we are in the case $1 \le j \le s_1$ or $s_1 < j \le s_2$ in the definition of a comb. We have chosen to make this distinction by simply considering the value of z_i in the current iteration. In fact, if $z_i < 0.75$ we consider the first case, otherwise the second. The algorithm finishes when we have found a valid comb with positive pseudo-violation, or when a maximum number of iterations has been performed without success. In our experiments we have noticed that most combs were found during the first 30 iterations. We have thus set the maximum number of iterations to 300 for the root node and 50 for the remaining nodes.

4.10. y-generalized large multistar inequalities

The separation problem for the *y*-GLM (26) can be performed in polynomial time by solving a maximum {*s*, *t*}-flow problem in the following graph G' = (V', E'). Let *s* and *t* be two dummy nodes, and let $V' = J \cup \{s, t\}, E' = E(J) \cup \{\{s, j\} : j \in J\} \cup \{j, t\} : j \in J\}$. With every edge $e \in E'$ we associate a capacity x'_e defined by

$$x'_{e} = \begin{cases} x^{*}(I : \{j\}) + 2\frac{d_{j}}{Q} \left(y^{*}(I : \{j\}) - 1 \right) & e = \{s, j\}, j \in J \\ 0 & e = \{j, t\}, j \in J \\ x^{*}_{e} \left(1 - 2\frac{d_{j}}{Q} \right) & e = \{h, j\}, h, j \in J. \end{cases}$$
(61)

It is easy to verify that a maximum $\{s, t\}$ -flow exists in this graph with negative value iff there is a violated *y*-GLM. However, note that while maximum-flow algorithms assume positive edge capacities, this may not happen. Indeed, if $2d_j \leq Q$ for all $j \in J$ then the usual weight transformation on the edges joined to nodes *s* or *t* suffices. Suppose, however, that for some $j \in J$, $2d_j > Q$. The following transformation proposed by Blasum and Hochstättler [25] can be applied in order to obtain a non-negative weight digraph whose minimum-cut coincides with the one we are looking for. Define for every $j \in J$ the quantities $\underline{d}_i = \min\{\frac{Q}{2}, d_j\}$, $\overline{d}_j = d_j - \underline{d}_j$. Let us consider the following weight function:

$$x'_{e} = \begin{cases} x^{*}(I:\{j\}) + 2\frac{d_{j}}{Q}\left(y^{*}(I:\{j\}) - 1\right) & e = \{s, j\}, j \in J \\ -2\sum_{v \in J} \left(\frac{d_{v}}{Q} - \frac{d_{j}}{Q}\right)x^{*}_{jv} & e = \{j, t\}, j \in J \\ x^{*}_{hj}\left(1 - 2\left(\frac{d_{h}}{Q} + \frac{\overline{d}_{j}}{Q}\right)\right) & e = \{h, j\}, h, j \in J. \end{cases}$$
(62)

It can be verified that a maximum $\{s, t\}$ -flow in this modified graph is also a maximum flow in the original graph, and thus the separation algorithm of the *y*-GLM is polynomially solvable.

4.11. y-location-routing generalized large multistar inequalities

The separation of constraints (35) is performed into two stages. In the first stage, we separate what we call the Basic *y*-LRGLM (B-*y*-LRGLM) that corresponds to a *y*-LRGLM in the particular case of |H| = 1. For every $H = \{i\} \subset I$ we perform an exact polynomial-time algorithm based on a maximum-flow computation, obtaining a candidate set *S*. Then, we use a greedy algorithm for enlarging the set *H* by inserting at each iteration the facility that makes the violation the greatest. For the separation of the B-*y*-LRGLM let us fix a facility $i \in I$. Let $G_i = (V_i = J \cup \{s, t\}, E_i = \delta(J) \cup (\{s\} : J) \cup (J : \{t\}))$ be the support graph, weighted as follows:

$$x'_{e} = \begin{cases} x^{I \setminus \{i\}} (I:j) + \frac{2d_{j}}{Q} \left(\sum_{l \in I \setminus \{i\}} (y_{lj} - u_{lj}) \right) & e = \{s, j\}, j \in J \\ 0 & e = \{j, t\}, j \in J \\ x^{I \setminus \{i\}}_{hj} \left(1 - \frac{2d_{j}}{Q} \right) & h, j \in J. \end{cases}$$
(63)

Again, if the weights on the edges are negative, we apply the same transformation as for the separation of the *y*-GLM. It is easy to verify that a violated B-*y*-LRGLM exists iff the minimum $\{s, t\}$ -cut in this graph is negative.

4.12. Location-routing generalized large multistar inequalities

We have implemented the following heuristic procedure for the separation of the LRGLM (58) strengthened using as right-hand side the expression (59). First, we use an exact algorithm for finding a ϵ -LRGLM in the particular case in which |I'| = 1. We call these inequalities Basic LRGLM (B-LRGLM). For every pair of sets *S* and $I' = \{i\}$ found by this procedure, we apply a greedy heuristic that iteratively enlarges *I'* and verifies the violation of the corresponding LRGLM. The exact procedure used for the separation of the B-LRGLM is as follows.

Let $i \in I$, and let us consider a digraph whose vertex set is $J \cup \{i\} \cup \{s\}$, where *s* is the node obtained by the contraction of facilities in $I \setminus \{i\}$. The edge set is determined by the non-zero weights in the arcs, given by

$$x'_{uv} = \begin{cases} -\frac{d_j}{Q}(x^*_{iu} + 2y^*_{iu}) & u \in J, v = i \\ x^*(I \setminus \{i\} : u) + 2y^*(I \setminus \{i\} : u) - \frac{2d_u}{Q} & u = s, v \in J \\ x^*_{uv}\left(1 - 2\frac{d_v}{Q}\right) & u, v \in J. \end{cases}$$

r of the valid inequalities.	
Static cuts	Dynamic cuts
FAI (44), y-CC, ESFCI (52),	LCI, FDC (41), CoCC, FrCI, y-GLM,
SFCI (50), SPC	LRGLM, SCI, LRCOMB, MSI, HYP
FAI (46), y-CC, ESFCI (53),	LCI, FDC (41) and (49),
SFCI (51), y-GLM,	CoCC, DCoCC, SPC, FrCI,
y-LRGLM, LRGLM	SCI, LRCOMB, MSI, HYP
FAI (45), y-CC, ESFCI (52),	LCI, FDC (41), CoCC, FrCI, LRGLM
SFCI (50), SPC	SCI, LRCOMB, MSI, HYP
FAI (47), y-CC,	LCI, CoCC, DCoCC, FDC (41) and (49),
ESFCI (53), SFCI (51)	SPC, FrCI, SCI, LRCOMB, MSI, HYP
	Static cuts FAI (44), y-CC, ESFCI (52), SFCI (50), SPC FAI (46), y-CC, ESFCI (53), SFCI (51), y-GLM, y-LRGLM, LRGLM FAI (45), y-CC, ESFCI (52), SFCI (50), SPC FAI (47), y-CC,

 Table 2

 Separation order of the valid inequalities.

It is easy to verify that a violated LRGLM exists iff a minimum $\{s, i\}$ -cut in this digraph has value less than $-\frac{2b_i}{Q}Z_i^*$. In the case of negative weights, we apply the same procedure already described for the separation of the *y*-GLM. Thus, the problem of finding a LRGLM can be solved in polynomial time by computing a minimum $\{s, i\}$ -cut in this graph.

5. The exact algorithms

We test the models, separation routines and valid inequalities introduced in this paper by developing four branch-andcut algorithms. The first, named VFF2, is a branch-and-cut over the two-index vehicle-flow formulation (VF2) augmented by all the valid inequalities (including the existing ones and the new ones) except for those that are specific to the threeindex formulations (like the *y*-LRGLM and the disaggregated forms of the CoCC, FDC, SFCI and ESFCI). The second algorithm, named VFF3, is a branch-and-cut on the three-index vehicle-flow formulation augmented by all the valid inequalities. The third algorithm, named CFF2, is a branch-and-cut algorithm over the two-index two-commodity flow formulation (CF2) augmented by all the inequalities except those that are specific to the three-index formulations and the *y*-GLM. The fourth algorithm, named CFF3, is a branch-and-cut algorithm over the three-index two-commodity flow formulation (CF3) augmented by all the inequalities except for *y*-GLM, LRGLM and *y*-LRGLM. For the two-commodity flow formulations, we also replace vehicle-flow variables *x* with their corresponding commodity-flow variables *w* using identities (22) and (31) and by adding (as cutting planes) inequalities (45) and (47) for the two-index and three-index formulations commodity-flow formulations, respectively. For the vehicle-flow formulations, we also add inequalities (44) and (46) dynamically as cutting planes. Note that although the four algorithms include all the inequalities that are not satisfied by default, our separation strategy deactivates those that do not seem promising in certain branches of the tree. This way, inequalities will be separated and added more or less depending on their past success in the different branches of the tree.

5.1. The separation strategies

The separation strategies for the different formulations depend on two criteria: the strength of the inequalities and the need for feasibility. Inequalities that are needed to impose feasibility or that show an important impact on the bounds are separated first, while the rest are added as cutting planes. After some preliminary tests, we have found that it is convenient to separate lifted cover inequalities (LCI) and FAI inequalities before any other family of cuts. For the separation of the LCI, we have implemented the algorithm of Gu et al. [26]. Inequalities ESFCI and SFCI that have an important impact in all the algorithms are separated next. In third, we separate the SPC as they are needed to impose feasibility. The remaining constraints are separated in the following order: FDC, CoCC, DCoCC, FrCI, *y*-GLM, *y*-LRGLM, LRGLM, SCI, LRCOMB, MSI and HYP. We have chosen this order after a series of preliminary experiments in which we tested several possible configurations. We divide the inequalities into two groups: those that are statically separated (i.e., separated in every node of the branching tree) and those for which we dynamically decide whether to separate them or not in a certain node of the branching tree. In Table 2 we describe the two groups of inequalities as well as their separation order for each of the four different formulations considered in our study.

At the root node, all families of cuts are separated. Moreover, all separation algorithms are used for each family. For the FrCI, the tree size is set to a maximum of 10,000 nodes while for the LRCOMB the number of iterations of the tabu search is set to 300.

For the separation strategy in other nodes than the root, we have implemented the following strategy. For each family of dynamic cuts (see Table 2), say for family C, we let n(C) be the number of times that a cut of family C has been found to be violated and thus added to the problem. We keep track of this quantity in the different branches of the tree and at certain depths we verify whether C has been useful in the current branch. If n(C) = 0 then the family C is not separated anymore on its descendants. For cuts such that n(C) > 0 the counter is reset to 0 and we continue separating them. After some testing we have decided to perform this test for the first time at depth 10 and then for multiples of 5. In practice, we have verified that very few dynamic cuts are present after depth 25. This separation strategy is inspired by the following observation. During our preliminary tests, some families of cuts seemed to have a more important impact than others for

a subset of instances, while for other instances they did not seem to be helpful and their separation had a negative impact on the performance of the algorithm. Moreover, this impact seemed in many cases to depend on the branch of the tree being inspected. The dynamic separation strategy takes advantage of this observation by deactivating the cuts where they do not seem to be helpful, but keeping them where they have an impact. Note also that the tree size in the separation of the inequalities FrCl is lowered to 200 nodes, while the maximum number of iterations of the tabu search for the separation of LRCOMB is lowered to 50.

To avoid errors due to floating point arithmetic, a certain tolerance $\delta > 0$ must be imposed for testing the violation of a certain cut. Moreover, if δ is too small, many cuts whose violations are very close to zero will be added without much impact on the lower bound. After a series of experiments, we have decided to use $\delta = 0.1$ for all of the cuts except for hypotour inequalities and multistar inequalities for which the tolerance was set to $\delta = 0.4$. Regarding the setting of the cut lifting heuristic described in Section 4.1, we have performed a series of tests in order to choose the value of ϵ that fits best with every cut family. The values that we have tested are ϵ equal to 0, 0.25, 0.50 and 1.0. For *y*-CC we have decided to set $\epsilon = 0.25$ at the root node and $\epsilon = 0$ for the remaining nodes (recall that cuts are not added unless they are violated by more than 0.1). For the SFCI and ESFCI we have set $\epsilon = 0.25$ during the whole computation.

5.2. The branching strategy

When the LP relaxation of the current node does not yield an integer solution, we branch. For this, we consider four types of branching decisions: on the location variables z, on the routing variables x and y, on the assignment variables u and on cutsets (see, e.g., [17,3]). Branching priorities depend on the impact on the resulting subproblems. Indeed, branching on the location variables z has the largest impact on both the feasibility of the problems and the resulting bounds, and thus is considered first. If there are no fractional location variables, we branch on the cutsets defined by the capacity cuts added so far, which in our experiments has shown the second most important impact. For this, we use an idea proposed in Belenguer et al. [3]. When solving the LP relaxation, each y-CC cut is added as an equality constraint by adding an extra slack variable to the problem. We then let CPLEX branch on these slack variables. In third, but only for the three-index formulations, we branch on the assignment variables u. Finally, we branch on the vehicle-flow variables y or x (or on their equivalent expressions using variables w in the commodity-flow formulations) whose branching has the most marginal impact. We have observed that while strong branching produces the smallest branching trees, the computational effort is too high and for hard instances it is not worthwhile. On the other hand, branching on the most fractional variables leads to much larger branching trees. Thus, we let CPLEX branch based on pseudo-costs, which we found to give the best balance between lower bound quality and CPU time.

6. Computational experiments

In this section we describe the implementation of the algorithms as well as the results obtained on a series of instances from the literature.

The algorithms have been coded in C++ using the Concert Technology framework of CPLEX 12.2. Tests were run on an Intel Xeon E5462, 3.0 GHz processor with 16 GB of memory under the Linux Operating System kernel 2.6. In order to obtain results purely related to the strength of the formulations and the cuts used in this paper, other families of cuts added by CPLEX (such as MIR, knapsack cover, GUB, clique, etc.) have been disabled. Finally, the node selection strategy has been set to best-first search.

We have run our algorithm on four datasets taken from the literature. The instances descriptions are as follows:

- (i) Set *§*₁ contains 17 instances adapted by Barreto [27] from other problems in the literature. Only three instances have facilities with limited capacities. From the original set of instances we include only those with 100 customers fewer.
- (ii) Set *§*₂ contains 24 randomly generated instances from the experiments of Belenguer et al. [3]. All of the instances have facilities with limited capacities. Customer demands are random integers in the interval [11, 20] and capacities are set in such a way that: (1) the average number of customers served by a vehicle is either 5 or 10, and (2) two or three facilities are required for serving the whole demand. Note that no customer with extremely low (10 units or less) or extremely high (more than 20 units) demands is present. From the original set of instances containing 30 instances, we only consider those with 100 customers or fewer.
- (iii) Set *𝔅*₃ contains 12 randomly generated instances from the experiments of Akca et al. [4]. Facilities all have limited capacities, chosen in such a way that at least two of the facilities must be open. The vehicle capacities are such that the average number of customers per route is between 4 and 7, and that the longest route serves at most 8 customers. The 12 instances considered in our study include the complete original dataset.
- (iv) Set δ_4 contains 6 instances with capacitated vehicles and uncapacitated facilities from the experiments of Tuzun and Burke [10]. The fixed costs of the facilities are relatively low compared to the routing costs. From the original dataset, we only include those instances containing 100 customers or fewer.

We have used the upper bounds reported by Baldacci et al. [5] as cutoff values during the branch-and-bound search. The idea is to measure the efficiency of each of the formulations for closing the optimality gap. For a self-contained methodology,

Average gaps	and CPU times afte	er LP relaxation.					
Family	VFF2		VFF3		CFF2		CFF3
	Gap (%)	t (s)	Gap (%)	t (s)	Gap (%)	t (s)	Gap (%)
\$1	5.34	6.9	3.9	559.6	5.38	50.0	3.77
\$2	4.91	303.1	3.6	2060.0	4.88	1054.0	3.53
\$3	6.05	1.4	4.2	8.2	6.04	3.6	4.14
81	16.00	44.8	5.9	2930.4	16.14	281.7	5.39

Table 3
Average gaps and CPU times after LP relaxation.

Average gaps and CPU times after 2 h.

Family	# Inst.	VFF2			VFF3	VFF3			CFF2			CFF3		
		Gap (%)	t (s)	Opt										
\$ 1	17	1.03	2659.9	11	1.67	3111.6	10	1.11	2641.9	11	1.55	3418.1	10	
8 ₂	24	1.22	5391.5	7	1.82	5284.2	7	1.55	5417.0	6	1.68	5698.1	6	
\$3	12	0.00	288.9	12	0.07	859.9	11	0.05	717.4	11	0.10	1453.3	10	
84	6	1.63	5812.6	2	4.21	7363.4	0	1.99	6268.9	1	3.29	7503.2	0	

these upper bounds should be obtained by a suitable heuristic, which is beyond the scope of this paper. The datasets can all be obtained from the website http://claudio.contardo.org. We have designed and implemented five sets of experiments.

In the first set of experiments, we compute the LP relaxation lower bound for each of the four formulations, and compare their quality as well as the CPU time taken by each of them. The results have been summarized in Table 3. Tables 8–11 in the Appendix provide detailed results. In the summarized table, columns labeled *gap* (%) and *t* (s) stand for the relative gap (for a given lower bound z_{lb} it is computed as $(z^* - z_{lb})/z^* \times 100$) and the CPU time in seconds. Also, we highlight in bold characters the formulation providing the tightest average gap on each family of instances. As shown in these tables, algorithms VFF3 and CFF3 normally produce, on average, the tightest lower bounds, at the expense of much larger computing times. However, algorithms VFF2 and CFF2 are the fastest to compute their respective lower bounds. There are two possible interpretations for these results. On the one hand, compact two-index formulations give reasonably good lower bounds in very short computing times. Therefore, much larger branching trees can be inspected during the same amount of time, with respect to formulations with more variables. On the other hand, the lower bounds obtained by three-index formulations are in some cases much tighter than the ones obtained by the two-index formulations. Therefore, the structure of the CLRP is better captured in the former case, and in some instances the differences are dramatic (like on instances of set δ_4). One could thus ask if it would be possible to tighten two-index formulations with valid inequalities to produce lower bounds that are comparable to those obtained by three-index formulations.

In the second set of experiments, we have run the four algorithms for a maximum time of two hours. The objective is to test and compare their efficiency to rapidly solve some relatively easy instances. In Table 4 we summarize the results obtained on each family of instances. Detailed results regarding this experiment can be found in Tables 12–15 in the Appendix. In this summarized table, columns are similar to previous tables, with a column labeled *#inst*. to represent the number of instances considered in each family, and columns labeled *opt* to report the total number of instances that were successfully solved to optimality. Also, we highlight in bold characters the algorithms providing the tightest average gaps and solving the largest number of instances. As one can see, formulation VFF2 gives the best results on average. Indeed, it is able to solve 32 instances, four more than VFF3, three more than CFF2 and 6 more than CFF3. If we look at the detailed Tables in the Appendix, we can see that three-index formulations produce tighter gaps on instances ppw-50x5-0b and ppw-50x5-2b. This suggests that two-index formulations are not able in those cases to capture some important underlying information of the CLRP structure that is indeed beneficial to three-index formulations. Moreover, instance ppw-50x5-0b is solved to optimality only by formulation VFF3. The overall conclusion is that compact two-index formulations produce the best average results at the expense of underestimating some important information.

In the third set of experiments, we have run the algorithms for a maximum time of 12 h. The objective is to measure the efficiency of each formulations for solving some hard instances of the CLRP. The results are summarized in Table 5, and detailed results are reported in Tables 16–19 in the Appendix. The columns are the same as for the previous experiments. Now, the number of instances solved is 32 for VFF2 and VFF3, 30 for CFF2 and 29 for CFF3. Note that this increase in the CPU time has a marginal impact on the performance of two-index formulations, whereas three-index formulations seem to scale better. This is due mainly to the fact that branching has a lower impact on trees of large size, which is typically the case with compact two-index formulations.

In the fourth set of experiments, we compare our algorithms against the branch-and-cut method of Belenguer et al. [3]. In Table 6 we report the average results of the five methods considered. The results obtained by the method of Belenguer et al. [3] are reported under the column labeled BBPPW, whereas columns labeled VFF2, VFF3, CFF2 and CFF3 contain the results obtained by our algorithms after a maximum CPU time of two hours. The comparison is restricted to the instances for which Belenguer et al. [3] reported results. The *gap* reported in this aggregate table now corresponds to the average gap computed on the instances that could not be solved by any of the five methods considered. Also, column labeled *t* now

t (s) 124.8 856.2 3.0 637.8

Family	# Inst.	VFF2			VFF3			CFF2			CFF3		
		Gap (%)	t (s)	Opt	Gap (%)	t (s)	Opt	Gap (%)	t (s)	Opt	Gap (%)	t (s)	Opt
\$ 1	17	0.90	15 62 1.7	11	1.40	16 945.8	11	0.96	15 337.3	11	1.25	17 153.3	11
\$2	24	1.06	31 173.4	7	1.28	30 879.2	8	1.14	32 395.4	6	1.44	31 300.1	7
83	12	0.00	288.9	12	0.00	2 546.0	12	0.00	1431.0	12	0.00	4 156.5	12
84	6	1.36	30 164.6	2	2.49	37 502.2	1	1.51	36 247.2	1	2.29	38 472.7	1

Table 5Average gaps and CPU times after 12 h.

Table 6

Comparison of average results with method BBPPW.

Family	# Inst. BBPPW		V		VFF2			VFF3			CFF2			CFF3		
		Gap	t	Opt	Gap	t	Opt	Gap	t	Opt	Gap	t	Opt	Gap	t	Opt
<i>s</i> ₁	10	4.48	23.7	8	3.26	9.6	9	6.10	143.8	8	3.64	28.5	9	5.76	638.4	8
8 ₂	12	1.41	18.6	6	1.08	14.8	6	1.35	133.7	7	1.41	74.5	6	1.53	254.6	6
8 ₃	12	-	64.0	12	-	31.9	12	-	283.8	11	-	128.6	11	-	931.2	10

Table 7

Comparison of average results with method BMW.

Family	# Inst.	BMW			VFF2	VFF2					CFF2			CFF3		
		Gap	t	Opt	Gap	t	Opt	Gap	t	Opt	Gap	t	Opt	Gap	t	Opt
<i>s</i> ₁	15	-	62.2	15	-	12.2	10	-	168.1	10	-	44.1	10	-	676.3	10
8 ₂	24	1.5	66.7	17	2.3	14.8	7	2.9	133.7	8	2.2	74.5	6	3.2	257.2	7
83	12	-	165.8	12	-	288.9	12	-	2546.0	12	-	1431.0	12	-	4 156.5	12
84	6	1.6	7264.6	5	3.5	247.1	2	4.1	8247.1	1	3.7	1634.3	1	3.4	13705.4	1

represents the average CPU time on the instances that could be solved by all methods. The purpose of reporting these values is to neglect the impact of the easy instances in the computation of the gap, or that of the hard instances in the computation of CPU times. Note that methods BBPPW and VFF2 solved all instances of family δ_3 so it is not possible in this case to compute the average gap on the commonly unsolved instances. Detailed results for these experiments can also be found in Tables 20– 22 in the Appendix. Also, we highlight in bold characters the method providing the tightest average gap and that solving the largest number of instances to optimality. Note also that method BBPPW has been run on a different machine than ours, namely an Intel Core 2 Quad Q6700 at 2.66 GHz with 2 GB of RAM, and the CPU times reported in this article are not scaled, so comparisons based on CPU times must be done with care. As shown in this table, our implementation of the branch-andcut algorithm VFF2 is able to produce tighter average gaps than the others, including method BBPPW, on the commonly unsolved instances. One can also see that method VFF2 was able to solve one instance that BBPPW did not.

In the fifth and last set of experiments, we compare the results obtained by our branch-and-cut algorithms against the branch-and-cut-and-price method of Baldacci et al. [5]. In Table 7 we report the average results of the methods considered. Columns VFF2, VFF3, CFF2 and CFF3 represent the results obtained by our algorithms after 12 h of computation, and column BMW represents the average results obtained by the method of Baldacci et al. [5]. The quantities gap and t are as for the previous experiments, i.e., the average gap is computed by taking into consideration the instances that are not solved by any method, whereas the average CPU times are taken by considering the instances that were solved by all methods. Note that method BMW was able to solve all instances of family ϑ_1 while all methods solved all instances of family ϑ_3 . It is thus not possible to compute the average gap on the commonly unsolved instances for these two families of instances. In Tables 23-26 in the Appendix we report the detailed results for these experiments. As before, we highlight in bold characters the method providing the tightest average gaps as well as that solving the largest number of instances. Method BMW was run on a different machine than ours, namely an Intel Xeon E5310 Workstation clocked at 1.6 GHz with 8 GB of RAM. Therefore, the CPU times reported must only be taken as indications. As shown in this table, the exact method of Baldacci et al. [5] is able to solve much more instances than our branch-and-cut methods, and is also able to obtain tighter average gaps on the instances that were not solved to optimality by any method. This is not surprising since column generation algorithms are based on much tighter formulations. Indeed, it is known that the set-partitioning formulations of vehicle-routing problems induce many multistar and hypotour inequalities [14]. From a practical point of view, these formulations produce much tighter lower bounds, which combined with efficient pricing algorithms, result in much more robust exact methods. This behavior has already been observed for the capacitated vehicle routing problem [28,29], the pickup-and-delivery problem [30,31] and the capacitated arc-routing problem [32], to name a few. When looking at the detailed results in the Appendix, one can see that method BMW failed to solve instance ppw-50x5-2b which has been solved by algorithm VFF3, and also solves instance ppw-50x5-0b in a much longer time than VFF3, which suggests that some of the inequalities introduced in this paper would deserve being included into set-partitioning formulations for future branch-and-cut-and-price algorithms.

7. Concluding remarks

We have introduced three new flow formulations for the CLRP that dominate, in terms of the LP relaxation lower bound. the previous two-index vehicle-flow formulation of Belenguer et al. [3]. We have derived new valid inequalities for each of the formulations and strengthen some of the previously known inequalities. In addition, we are able to obtain new classes of multistar inequalities for the vehicle-flow formulations as linear combinations of the degree constraints and assignment constraints for the commodity-flow formulations. For each of the inequalities used in this paper, we have introduced separation algorithms that are either new or that generalize the separation methods introduced by Belenguer et al. [3]. We have implemented suitable branch-and-cut algorithms using each of the three formulations introduced in this paper as well as the original two-index vehicle-flow formulation, and presented computational results comparing them. The results show that, in most cases, compact formulations produce the tightest gaps in the long run due to their ability to perform more branching nodes. However, on some hard instances where facility capacities are important, three-index formulations seem to be the right choice (like on instances ppw-50x5-0b, ppw-50x5-2b, ppw-100x5-3b, ppw-100x10-3b). This is a direct consequence of an important drawback of compact two-index formulations with respect to three-index formulations, and it is the fact that it is not possible to follow the flow leaving from a facility at every single node of the graph. We also compare the algorithms used in this paper against the state-of-the-art solvers for solving the CLRP, namely the branch-and-cut method of Belenguer et al. [3] and the branch-and-cut-and-price of Belenguer et al. [5]. The results show that our implementation of the branch-and-cut on the two-index vehicle-flow formulation produces tighter gaps than that of Belenguer et al. [3], and is able to scale and solve large instances with up to 100 customers. The branch-and-cut-and-price algorithm of Belenguer et al. [5] in general outperforms the flow-based algorithms; however, it is worth remarking that on two instances (ppw-50x5-0b, ppw-50x5-2b) the three-index formulation obtained tighter gaps, and even solved ppw-50x5-2b which no other exact method did before. These results suggest that taking into consideration the facilities from where the flow originates has significant impacts on the performance of an exact algorithm. As an avenue of future research, we believe that embedding some of the inequalities introduced in this paper into a branch-and-cut-and-price algorithm could result in a more robust exact algorithm for the CLRP.

Acknowledgments

The authors would like to thank two anonymous referees for their valuable comments. They are also grateful to the Natural Sciences and Engineering Research Council of Canada (NSERC) and Le fonds québécois de la recherche sur la nature et les technologies (FQRNT) for their financial support.

Appendix A. Proofs of lemmas and propositions

Proof of Proposition 2.1. It is direct to check that inequalities (24)–(25) imply the following inequalities:

$$Qw_{ji} \le (Q - d_j)(w_{ij} + w_{ji}) \quad \{i, j\} \in \overline{E}$$

$$\tag{64}$$

$$Qw_{ij} \ge d_j(w_{ij} + w_{ji}) \quad \{i, j\} \in \overline{E}.$$
(65)

By adding identities (19) for customers $j \in S$ and after reducing we obtain

$$w(\delta^{-}(S)) + 2\sum_{j \in S} d_j y(l : \{j\}) = w(\delta^{+}(S)) + 2d(S).$$

By adding $w(\delta^+(S))$ on both sides of the above identity and by using identities (22) we obtain $Qx(\delta(S)) + 2\sum_{j \in S} d_j y(I : \{j\})$ on the left-hand side. The desired right-hand side is obtained by using constraint (65) for $w(\delta^+(S))$. \Box

Proof of Proposition 2.2. It is easy to see that the (DFI) imply the following inequalities:

$$Qw_{jh}^{i} \le (Q - d_{j})(w_{hj}^{i} + w_{jh}^{i}) \quad i \in I, \{h, j\} \in \overline{E}$$
(66)

$$Qw_{hi}^{i} \ge d_{i}(w_{hi}^{i} + w_{ih}^{i}) \quad i \in I, \{h, j\} \in \overline{E}.$$
(67)

By adding the flow conservation equations (28) for customers $j \in S$ and facilities $i \in I \setminus H$ we obtain

$$w^{I\setminus H}(\delta^{-}(S)) + 2\sum_{j\in S} d_j y(I\setminus H: \{j\}) = w^{I\setminus H}(\delta^{+}(S)) + 2\sum_{i\in I\setminus H}\sum_{j\in S} d_j u_{ij}.$$

By adding $w^{I\setminus H}(\delta^+(S))$ on both sides of the above identity its left-hand side becomes equal to $Qx^{I\setminus H}(\delta(S)) + 2\sum_{j\in S} d_j y(I\setminus H: \{j\})$. For the right-hand side, we make use of the inequalities (66)–(67) to obtain $w^{I\setminus H}(\delta^+(S)) \ge \sum_{\substack{h\in S \\ h\neq C}} d_j x_{hj}^{I\setminus H}$. \Box

Proof of Proposition 3.1. If $x^i(F) < |F|$ then the constraint is trivially satisfied. If $x^i(F) = |F|$, then all the edges of *F* are used by vehicles linked to facility *i*. Since |F| is odd, it follows that at least one edge, also linked to facility *i*, must be used in $\delta(S) \setminus F$. \Box

Proof of Proposition 3.2. If $\sum_{j \in S} u_{ij} = t$, then exactly *t* customers in *S* are served from facility *i*. For those customers, say *S'*, given that $d(S') \leq Q$, and given that the triangle inequality holds between distances, then the customers in *S'* must be served all by the same vehicle. Indeed, if more than one vehicle serves *S'*, then it is always possible to serve them at lower cost by a single vehicle. \Box

Proof of Proposition 3.3. If $y(I \setminus I' : S') = y(I \setminus I' : S'') = |S''|$ then $x((I \setminus I') \cup \overline{S} : S) = x((I \setminus I') \cup (\overline{S \setminus S''}) : S \setminus S'')$, and then

$$\begin{aligned} x((I \setminus I') \cup \overline{S} : S) + 2y(I \setminus I' : S \setminus S') &= x((I \setminus I') \cup (\overline{S \setminus S''}) : S \setminus S'') + 2y(I \setminus I' : S \setminus S'') \\ &\ge r(S \setminus S'', I') \\ &\ge r(S \setminus S', I') \\ &= r(S, I'). \quad \Box \end{aligned}$$

Proof of Proposition 3.4. Let $S'' \subseteq S'$ such that $y(I \setminus I' : S') = y(I \setminus I' : S'') = |S''|$. This means that customer set S'' is served by single vehicles from $I \setminus I'$. Thus, $x((I \setminus I') \cup \overline{S} : S) = x((I \setminus I') \cup (\overline{S \setminus S''}) : S \setminus S'')$ so

$$\begin{aligned} x((I \setminus I') \cup \overline{S} : S) + 2y(I \setminus I' : S \setminus S') &= x((I \setminus I') \cup (\overline{S \setminus S''}) : S \setminus S'') + 2y(I \setminus I' : S \setminus S'') \\ &\geq 2r(S \setminus S'', I' \setminus \{i\}) + 2z_i(r(S \setminus S'', I') - r(S \setminus S'', I' \setminus \{i\})) \\ &\geq 2r(S \setminus S', I' \setminus \{i\}) + 2z_i(r(S \setminus S', I') - r(S \setminus S', I' \setminus \{i\})) \\ &= 2r(S, I' \setminus \{i\}) + 2z_i(r(S, I') - r(S, I' \setminus \{i\})). \quad \Box \end{aligned}$$

Proof of Proposition 3.5. Let us consider the SFCI and ESFCI in their weaker version that does not consider the subsets *S'*. These constraints can be written using the degree constraints as $x(E(S)) + \frac{1}{2}x(I' : S) + y(I' : S) \le |S| - r(S, I')$ (for the SFCI) and $x(E(S)) + \frac{1}{2}x(I' : S) + y(I' : S) \le |S| - r(S, I' \setminus \{i\}) + z_i(r(S, I' \setminus \{i\}) - r(S, I'))$ (for the ESFCI). We have

$$\begin{aligned} 2\alpha \overline{x} &\leq \sum_{u \in H} \overline{x}(\delta(u)) + \sum_{k=1}^{2} \sum_{j=1}^{s_{k}} (\overline{x}(E(T_{j}^{k})) + \overline{x}(E(T_{j}^{k} \setminus H)) + \overline{x}(E(T_{j}^{k} \cap H))) \\ &\leq 2|H| + \sum_{k=1}^{2} \sum_{j=1}^{s_{k}} (\overline{x}(E(T_{j}^{k})) + \overline{x}(E(T_{j}^{k} \setminus H)) + \overline{x}(E(T_{j}^{k} \cap H))). \end{aligned}$$

We now use the ESFCI in their inner form for $1 \le j \le s'_1$:

$$\begin{split} \bar{x}(E(T_{j}^{1})) &\leq \frac{1}{2}x(I_{j}:S_{j}^{1}) + y(I_{j}:S_{j}^{1}) + |S_{j}^{1}| - r(S_{j}^{1},I_{j} \setminus \{i_{j}\}) + z_{i_{j}}(r(S_{j}^{1},I_{j} \setminus \{i_{j}\}) - r(S_{j}^{1},I_{j})) \\ &\leq \frac{1}{2}x(I_{j}:J) + y(I_{j}:J) + |S_{j}^{1}| - r(S_{j}^{1},I_{j} \setminus \{i_{j}\}) + z_{i_{j}}(r(S_{j}^{1},I_{j} \setminus \{i_{j}\}) - r(S_{j}^{1},I_{j})) \\ \bar{x}(E(T_{j}^{1} \setminus H)) &\leq \frac{1}{2}x(I_{j}:S_{j}^{1} \setminus H) + y(I_{j}:S_{j}^{1} \setminus H) + |S_{j}^{1} \setminus H| - r(S_{j}^{1} \setminus H,I_{j} \setminus \{i_{j}\}) \\ &+ z_{i_{j}}(r(S_{j}^{1} \setminus H,I_{j} \setminus \{i_{j}\}) - r(S_{j}^{1} \setminus H,I_{j})) \\ &\leq \frac{1}{2}x(I_{j}:J) + y(I_{j}:J) + |S_{j}^{1} \setminus H| - r(S_{j}^{1} \setminus H,I_{j} \setminus \{i_{j}\}) + z_{i_{j}}(r(S_{j}^{1} \setminus H,I_{j} \setminus \{i_{j}\}) - r(S_{j}^{1} \setminus H,I_{j})) \\ &\bar{x}(E(T_{j}^{1} \cap H)) \leq |S_{j}^{1} \cap H| - r(S_{j}^{1} \cap H) \end{split}$$

and then

$$\bar{x}(E(T_j^1)) + \bar{x}(E(T_j^1 \setminus H)) + \bar{x}(E(T_j^1 \cap H)) \le x(I_j : J) + 2y(I_j : J) + 2|S_j^1| + z_{i_j}\Lambda(H, T_j^1) - \hat{r}(H, T_j^1).$$

For $s'_1 < j \le s_1$ we do a similar development obtaining

$$\bar{x}(E(T_j^1)) + \bar{x}(E(T_j^1 \setminus H)) + \bar{x}(E(T_j^1 \cap H)) \le x(I_j : J) + 2y(I_j : J) + 2|S_j^1| - \hat{r}(H, T_j^1).$$

For the remaining teeth we have

$$\overline{x}(E(T_i^2)) + \overline{x}(E(T_i^2 \setminus H)) + \overline{x}(E(T_i^2 \cap H)) \le 2|S_i^2| - \widehat{r}(H, T_i^2).$$

Then, adding all these terms and bounding we obtain

$$2\alpha \bar{x} \le 2|H| + \sum_{1 \le j \le s_1} \left(x(I_j : J) + 2y(I_j : J) \right) + \sum_{1 \le j \le s'_1} z_{I_j} \Lambda(H, T_j^1) + 2 \sum_{k=1,2} \sum_{1 \le j \le s_k} |S_j^k| - \hat{r}(H, \Pi).$$

As $x(I_j : J) + 2y(I_j : J)$ is even for $1 \le j \le s_1$, $\Lambda(H, T_j^1)$ is even for $1 \le j \le s'_1$ and $\hat{r}(H, \Pi)$ is odd, after dividing by 2 and rounding the result follows. \Box

Proof of Lemma 3.6. If *S* ⊆ *W*_{*I'*} then *d*(*S* ∪ *T*) ≤ *b*(*I'*) and the result is implied by the SFCI. If *S* ⊆ $\overline{W}_{I'}$ then *x*(*E*(*S*)) + $\frac{1}{2}x(I' : S) + y(I' : S) \le |S| - \frac{1}{Q}d(S) \le |S| - \frac{1}{Q}(d(S \cup T) - b(I'))$. If *S* = *S*₁ ∪ *S*₂, *S*₁ = *S* ∩ *W*_{*I'*}, *S*₂ = *S* ∩ $\overline{W}_{I'}$, then *x*(*E*(*S*)) + *x*(*I'* : *S*) + *y*(*I'* : *S*) = $\sum_{i=1,2} x(E(S_i)) + \frac{1}{2}x(I' : S_i) + y(I' : S_i) \le |S_1| + |S_2| - \frac{1}{Q}(d(S_1 \cup T) - b(I') + d(S_2))$. □

Proof of Proposition 3.7. First, note that constraint (58) can be written, using the degree constraints, in the following equivalent form:

$$x(E(S)) + \frac{1}{2}x(I':S) + y(I':S) + \frac{1}{Q}\sum_{j \notin S} d_j\eta(I',S,j) \le |S| - \frac{1}{Q}(d(S) - b(I')).$$
(68)

Let us decompose the set \overline{S} into three subsets $\overline{S}_0 = \{j \in \overline{S} : \eta(l', S, j) = 0\}, \overline{S}_{1/2} = \{j \in \overline{S} : \eta(l', S, j) = 1/2\}$ and $\overline{S}_{1+} = \{j \in \overline{S} : \eta(l', S, j) \ge 1\}$. Using this for the summation in the left-hand side of the equation (68) we have

$$\sum_{j \notin S} d_j \eta(l', S, j) = \frac{1}{2} d(\overline{S}_{1/2}) + \sum_{j \in \overline{S}_{1+}} d_j \eta(l', S, j).$$
(69)

But now, the second term of this last expression can be decomposed and bounded above as follows:

$$\sum_{j \in \overline{S}_{1+}} d_j \eta(l', S, j) = \sum_{j \in \overline{S}_{1+}} (d_j - Q) \eta(l', S, j) + Q \sum_{j \in \overline{S}_{1+}} \eta(l', S, j)$$

$$\leq d(\overline{S}_{1+}) - Q |\overline{S}_{1+}| + Q \sum_{j \in \overline{S}_{1+}} \eta(l', S, j).$$

Thus, the left-hand side of constraint (68) can be bounded above by

$$x(E(S)) + \frac{1}{2}x(l',S) + y(l',S) + \frac{1}{2Q}d(\overline{S}_{1/2}) + \frac{1}{Q}d(\overline{S}_{1+}) - |\overline{S}_{1+}| + \sum_{j\in\overline{S}_{1+}}\eta(l',S,j).$$
(70)

But now, we have

$$x(E(S)) + \frac{1}{2}x(I',S) + y(I',S) + \sum_{j\in\overline{S}_{1+}} \eta(I',S,j) \le x(E(S\cup\overline{S}_{1+})) + \frac{1}{2}x(I',S\cup\overline{S}_{1+}) + y(I',S\cup\overline{S}_{1+}).$$

Using this, (70) can be bounded above by

$$x(E(S \cup \overline{S}_{1+})) + \frac{1}{2}x(I', S \cup \overline{S}_{1+}) + y(I', S \cup \overline{S}_{1+}) + \frac{1}{2Q}d(\overline{S}_{1/2}) + \frac{1}{Q}d(\overline{S}_{1+}) - |\overline{S}_{1+}|$$

Now, as $\overline{S}_{1/2} \subseteq W_{l'}$ we can apply the lemma and thus this last expression can be bounded above by

$$S \cup \overline{S}_{1+}| - \frac{1}{Q}(d(S \cup \overline{S}_{1+} \cup \overline{S}_{1/2}) - b(l')) + \frac{1}{2Q}d(\overline{S}_{1/2}) + \frac{1}{Q}d(\overline{S}_{1+}) - |\overline{S}_{1+}| \le |S| - \frac{1}{Q}(d(S) - b(l')). \quad \Box$$

Proof of Lemma 4.1. S_1 , S_2 are not connected between them nor with facility *i*, i.e., $x^*(S_1 : S_2) = x^*(i : S_2) = y^*(i : S_2) = 0$. Suppose that (i, S) defines a violated BFCI, i.e.,

 $x^*(l \setminus \{i\} : \overline{S} : S) + 2y^*(l \setminus \{i\} : S) < 2r(S, \{i\}).$

But given that S_1 and S_2 lie in different connected components we have

$$x^{*}(I \setminus \{i\} : \overline{S} : S) + 2y^{*}(I \setminus \{i\} : S) = x^{*}(\delta(S_{2})) + 2y^{*}(I : S_{2}) + x^{*}((I \setminus \{i\}) \cup \overline{S}_{1} : S_{1}) + 2y^{*}(I \setminus \{i\} : S_{1}).$$

Joining both relationships and taking into account that S₂ satisfies the CC we have

$$\begin{aligned} x^*((I \setminus \{i\}) \cup S_1 : S_1) + 2y^*(I \setminus \{i\} : S_1) &< 2r(S, \{i\}) - [x^*(\delta(S_2)) + 2y^*(I : S_2)] \\ &\leq 2r(S, \{i\}) - 2r(S_2) \\ &\leq 2r(S_1, \{i\}) \end{aligned}$$

and the result follows. $\hfill \Box$

Appendix B. Shrinking routines

In this appendix we present the shrinking routines used in the separation of some of the valid inequalities.

B.1. A shrinking routine for the separation of constraints BFCI

In what follows we denote by ω^* , ϕ^* the weight functions obtained from x^* and y^* , respectively, after successive contractions, and we keep x^* , y^* for the weights in the original unshrunk graph. We denote by d^* the aggregated demands of super-customers as well, whose set we denote by J_5 . A super-customer comprises the set of all customers that have been shrunk to the same super-node. We will show that it is safe to shrink two customers $h, j \in J_5$ whenever

(i) $d_h^* + d_j^* \le Q$ and (ii) $[\omega_{hi}^* \ge 1]$ or $[\phi_{ih}^* \ge 1$ and $\phi_{ii}^* \ge 1]$.

Let us start by fixing a facility *i*. We will first show that for the separation of a BFCI using facility *i* it is safe to shrink any pair of nodes *h* and *j* in J_S satisfying only condition ii. If this is the case and $[\phi_{ih}^* \ge 1 \text{ and } \phi_{ij}^* \ge 1]$, the new weights for the shrunk node $\{h, j\}$ are

- $\omega_{\{h,j\}v}^* = 0$ for all $v \in I \cup (J_S \setminus \{h,j\})$
- $\phi_{\{h,j\}v}^* = \begin{cases} 1 & \text{if } v = i \\ 0 & \text{otherwise.} \end{cases}$

Otherwise (i.e., if $\omega_{hi}^* \ge 1$), the new weights are recalculated using the usual rule, as follows:

• $\omega_{\{h,j\}v}^* = \omega_{hv}^* + \omega_{jv}^*$ for all $v \in I \cup (J_S \setminus \{h,j\})$.

Remark 7. For every super-customer h in the shrunk graph, it is true that $\omega^*(\delta(h)) + 2\phi^*(I:h) = 2$.

Lemma B.1. For fixed $i \in I$, it is safe to shrink nodes $h, j \in J_S$ such that $\omega_{hj}^* \ge 1$ or $[\phi_{ih}^* \ge 1 \text{ and } \phi_{ij}^* \ge 1]$.

Proof. Let $h, j \in J_S$ be such that $\omega_{hj}^* \ge 1$ or $[\phi_{ih}^* \ge 1]$ and $\phi_{ij}^* \ge 1]$. Let $S \subseteq J_S$ be a customer set crossing $\{h, j\}$, i.e., $S \cap \{h, j\}$, $S \setminus \{h, j\}$ and $\{h, j\} \setminus S \neq \emptyset$. Without loss of generality we suppose that $j \in S$, $h \notin S$. We will show that $T = S \cup \{h\}$ produces a violation of value at least that of S. Let us define $\sigma_i(T) = \omega^*((I \setminus \{i\}) \cup \overline{T} : T) + 2\phi^*(I \setminus \{i\} : T)$. Because $r(S, \{i\}) \le r(T, \{i\})$ it suffices to show that $\sigma_i(T) \le \sigma_i(S)$. In fact

$$\sigma_{i}(T) - \sigma_{i}(S) = [\omega^{*}(\delta(T)) + 2\phi^{*}(I:T)] - [\omega^{*}(\delta(S)) + 2\phi^{*}(I:S)] + [\omega^{*}(i:S) - \omega^{*}(i:T)] + 2[\phi^{*}(i:S) - \phi(i:T)] = [\omega^{*}(\delta(T)) + 2\phi^{*}(I:T)] - [\omega^{*}(\delta(S)) + 2\phi^{*}(I:S)] - [\omega^{*}_{ib} + 2\phi^{*}_{ib}].$$

The submodularity of the cut function implies

$$[\omega^*(\delta(T)) + 2\phi^*(I:T)] - [\omega^*(\delta(S)) + 2\phi^*(I:S)] \le [\omega^*(\delta(\{h, j\})) + 2\phi^*(I:\{h, j\})] - [\omega^*(\delta(j)) + 2\phi^*(I:j)]$$

and then

$$\begin{aligned} \sigma_{i}(T) - \sigma_{i}(S) &\leq \omega^{*}(\delta(h)) + 2\phi^{*}(I:h) - 2\omega_{hj}^{*} - (\omega_{ih}^{*} + 2\phi_{ih}^{*}) \\ &\leq 2 - 2\omega_{hi}^{*} - (\omega_{ih}^{*} + 2\phi_{ih}^{*}). \end{aligned}$$

The result follows by applying the shrinking hypothesis. \Box

Remark 8. If $\phi_{ih}^* = 1$ and $\phi_{ij}^* = 1$ it is not true that the shrinking of *h* and *j* is safe when considering a BFCI using a different facility, say *l*. In fact, in such a case, the last inequality in the proof above will be $\sigma_l(T) - \sigma_l(S) \le 2 - 2\omega_{hj}^* - (\omega_{lh}^* + 2\phi_{lh}^*)$ which is equal to 2. The next lemma proves, however, that in this case and whenever $d_j^* \le Q$ and $d_h^* \le Q$, *h* and *j* can be safely omitted from any BFCI containing facility *l*.

Lemma B.2. Let $h \in J_S$ be such that $\phi_{ih}^* = 1$ and $d_h^* \leq Q$. It is safe to omit node h from any BFCI containing a facility $l \neq i$.

Proof. Let $T \subseteq J_S$ and $h \in T$ be such that $\phi_{ih}^* = 1$, $d_h^* \leq Q$. Let us denote $S = T \setminus \{h\}$. Because h is linked only to facility i, we have $\omega^*((I \setminus \{l\}) \cup \overline{S} : S) = \omega^*((I \setminus \{l\}) \cup \overline{T} : T)$. We also have $\phi^*(I \setminus \{l\} : S) = \phi^*(I \setminus \{l\} : T) - 1$. It follows that $\omega^*((I \setminus \{l\}) \cup \overline{S} : S) + 2\phi^*(I \setminus \{l\} : S) = \omega^*((I \setminus \{l\}) \cup \overline{T} : T) + 2\phi^*(I \setminus \{l\} : T) - 2$. If T and k violate a BFCI then $\omega^*((I \setminus \{l\}) \cup \overline{T} : T) + 2\phi^*(I \setminus \{l\} : T) < 2r(T, \{l\}) \leq 2(r(S, \{l\}) + 1)$ and the result follows. \Box

The following corollary follows as a consequence of Lemmas B.1 and B.2.

Corollary B.3. It is safe to shrink customers h, j such that

(i) $d_h^* + d_j^* \le Q$ and (ii) $\omega_{hj}^* \ge 1$ or $\phi_{ih}^* = \phi_{ij}^* = 1$ for some $i \in I$.

B.2. A shrinking routine for the separation of path constraints

Using the same notation as for the shrinking routine introduced for the BFCI, let J_S be the customer set containing the shrunk customers, and let ω^* , ϕ^* be the edge weights in the shrunk graph. The following proposition gives a safe condition for shrinking customer nodes during the separation of constraints (6).

Proposition B.4. For the path constraints (6) it is safe to shrink customers $u, v \in J_S$ such that $\omega_{uv}^* \ge 1$ and $\omega^*(I : u) = \omega^*(I : v) = 0$.

Proof. Let $S \subseteq J_S$ be a customer set in the shrunk graph *crossing* the set $\{u, v\}$, i.e., $S \cap \{u, v\}$, $S \setminus \{u, v\}$, $\{u, v\} \setminus S \neq \emptyset$. Without loss of generality, we suppose that $u \in S$, $v \notin S$. We will show that the set $T = S \cup \{v\}$ induces a violation of value at least the same as that induced by *S*. First note that if *u* or *v* take the role of nodes *h* or *j* in inequality (6) then it will not be violated. As a consequence of this, nodes that can take the place of *h* or *j* are among those that have not been shrunk. Let us compute the left-hand side of inequality (6) for *S* and *T*, that we denote as $\alpha(S)$ and $\alpha(T)$, respectively, and see that they satisfy the following relationship:

$$\alpha(T) = \alpha(S) + \omega^*(\delta(v)) - 2\omega^*(v:S)$$

$$\leq \alpha(S).$$

As the right hand side of the inequality is the same for both *S* and *T*, the violation incurred by set *T* is bigger than that of *S* and the result follows. \Box

Appendix C. Detailed results

In this appendix we report detailed results for our algorithms and comparisons to the methods of Belenguer et al. [3] and Baldacci et al. [5].

In Tables 8–11 we report the gaps (in %) and CPU times (in seconds) after solving the LP relaxations for each of the four formulations included in our study. Columns labeled z^* stand for the best known solutions as reported by Baldacci et al. [5]. Columns *gap* and *t* stand for the gaps and CPU times obtained by the algorithms. Given a lower bound z_{lb} , the gap is computed as $(z^* - z_{lb})/z^* \times 100$. For sets ϑ_1 and ϑ_2 we also subdivide the instances into small (with at most 50 customers) and large instances (with more than 50 customers).

In Tables 12–15 we report the gaps (in %) and CPU times (in seconds) after running each of the algorithms for a maximum of two hours. In addition to the columns *gap* and *t*, we now also report under the columns labeled *nodes* the number of nodes inspected by the branch-and-cut algorithms.

Table 8

Gaps and CPU times after LP relaxation on instances of set \mathcal{S}_1 .

Instance	<i>z</i> *	VFF2		VFF3		CFF2		CFF3	
		Gap	t	Gap	t	Gap	t	Gap	t
Perl83-12x2	204.00	0.61	0.01	0.00	0.03	0.48	0.08	0.00	0.03
Gas67-21x5	424.90	3.99	0.21	3.12	0.84	4.12	0.44	2.98	0.53
Gas67-22x5	585.11	0.10	0.04	0.10	0.24	0.10	0.07	0.10	0.41
Min92-27x5	3062.02	5.62	0.29	2.15	2.26	6.24	0.39	2.64	1.32
Gas67-29x5	512.10	4.89	0.46	3.26	2.11	4.76	1.90	3.64	1.74
Gas67-32x5	562.22	5.72	0.51	3.90	3.59	5.72	1.26	4.05	1.33
Gas67-32x5-2	504.33	3.27	0.80	1.86	2.17	3.24	1.25	2.19	1.29
Gas67-36x5	460.37	1.30	1.40	1.16	8.28	1.35	5.35	0.71	9.42
Chr69-50x5ba	565.62	5.62	3.74	4.41	14.32	5.63	6.40	3.83	6.76
Chr69-50x5be	565.60	8.85	3.04	7.34	16.15	8.82	15.44	5.90	5.45
Perl83-55x15	1112.06	3.42	6.17	2.44	676.90	3.42	14.29	2.06	64.25
Chr69-75x10ba	886.30	14.47	23.54	11.67	1406.12	14.63	164.87	11.47	306.63
Chr69-75x10be	848.85	10.42	15.25	7.77	1920.82	9.84	227.24	7.40	284.03
Chr69-75x10bmw	802.08	9.27	20.18	6.68	1165.53	9.69	92.79	6.58	237.99
Perl83-85x7	1622.50	2.53	18.93	2.06	966.41	2.53	199.44	1.96	153.35
Das95-88x8	355.78	5.73	13.15	4.81	1028.53	6.03	66.88	4.73	336.98
Chr69-100x10	833.43	4.89	9.71	4.07	2299.52	4.82	51.37	3.79	709.63
Average		5.34	6.91	3.93	559.64	5.38	49.97	3.77	124.77
Average on small insta	ances	4.00	1.05	2.73	5.00	4.05	3.26	2.60	2.83
Average on large insta	inces	7.25	15.28	5.64	1351.98	7.28	116.70	5.43	298.98

Т	hla	
Id	Die	9

Gaps and CPU times after LP relaxation on instances of set δ_2 .

Instance	<i>z</i> *	VFF2		VFF3		CFF2		CFF3	
		Gap	t	Gap	t	Gap	t	Gap	t
ppw-20x5-0a	54793	4.57	0.35	3.74	1.00	4.54	0.83	3.89	0.68
ppw-20x5-0b	39 104	0.00	0.02	0.00	0.10	0.00	0.04	0.00	0.14
ppw-20x5-2a	48 908	2.71	0.26	2.31	0.59	2.78	0.76	2.35	0.53
ppw-20x5-2b	37 542	0.00	0.01	0.00	0.06	0.00	0.02	0.00	0.10
ppw-50x5-0a	90 1 1 1	10.94	27.10	5.98	100.66	10.89	51.78	5.88	26.38
ppw-50x5-0b	63242	7.50	5.05	6.64	28.54	7.76	14.70	6.67	16.58
ppw-50x5-2a	88 298	7.52	5.08	5.81	36.84	7.50	17.22	5.84	11.04
ppw-50x5-2b	67308^{*}	5.63	2.75	5.74	16.20	5.66	12.78	5.72	16.38
ppw-50x5-2a'	84055	1.95	29.50	1.89	65.33	1.97	125.81	1.93	25.09
ppw-50x5-2b'	51822	0.86	1.76	0.72	19.48	0.85	3.51	0.82	9.82
ppw-50x5-3a	86203	10.23	14.67	5.15	72.97	10.20	52.76	5.26	25.99
ppw-50x5-3b	61830	6.26	4.38	5.30	23.36	5.84	9.94	5.22	9.67
ppw-100x5-0a	274814	3.56	2509.03	2.82	4955.67	3.59	3117.51	2.86	1218.73
ppw-100x5-0b	214392	3.21	391.48	3.09	5605.32	3.18	1508.11	3.33	10298.00
ppw-100x5-2a	193671	3.77	365.93	2.17	2402.35	3.81	3127.55	2.21	460.93
ppw-100x5-2b	157 173	2.34	83.27	1.91	816.75	2.32	613.30	1.96	365.99
ppw-100x5-3a	200079	8.82	108.07	2.23	2331.79	8.81	1664.74	2.39	441.84
ppw-100x5-3b	152 441	5.08	27.40	2.62	792.25	5.08	148.33	2.66	163.83
ppw-100x10-0a	289018	7.88	1133.84	5.78	7281.82	7.34	4708.86	4.97	1249.72
ppw-100x10-0b	234641	4.74	147.20	4.53	4060.38	4.78	1235.21	4.45	1638.18
ppw-100x10-2a	243 590	4.07	1473.84	3.28	7285.58	4.11	3823.62	3.21	1214.73
ppw-100x10-2b	203988	2.50	90.42	2.48	1928.96	2.46	612.71	2.34	1308.84
ppw-100x10-3a	252 421	8.65	740.38	6.17	7228.90	8.72	3433.17	6.28	1188.19
ppw-100x10-3b	204597	5.00	112.22	4.75	4384.28	4.99	1011.74	4.60	857.56
Average		4.91	303.08	3.55	2059.97	4.88	1053.96	3.53	856.21
Average on small in		4.85	7.58	3.61	30.43	4.83	24.18	3.63	11.87
Average on large ins	stances	4.97	598.59	3.49	4089.50	4.93	2083.74	3.44	1700.55

* New upper bound found.

Table 10

Gaps and CPU times after LP relaxation on instances of set \mathcal{S}_3 .

Instance	<i>z</i> *	VFF2		VFF3		CFF2		CFF3	
		Gap	t	Gap	t	Gap	t	Gap	t
cr30x5a-1	819.5	3.33	0.89	2.06	3.71	3.29	1.62	2.99	2.09
cr30x5a-2	821.5	5.89	0.41	5.29	2.61	5.90	0.97	4.92	1.67
cr30x5a-3	702.3	0.56	0.71	0.09	2.52	0.73	1.22	0.38	2.66
cr30x5b-1	880.0	7.39	0.52	5.91	3.00	7.35	1.55	5.61	1.35
cr30x5b-2	825.3	3.52	1.31	1.65	3.71	3.62	3.31	1.72	1.54
cr30x5b-3	884.6	3.33	1.09	2.14	4.47	3.25	2.73	2.20	2.01
cr40x5a-1	928.1	8.95	1.32	8.01	9.20	8.96	3.28	7.08	2.01
cr40x5a-2	888.4	8.83	1.04	6.17	9.91	8.92	1.95	6.09	3.63
cr40x5a-3	947.3	7.47	2.48	6.31	9.43	7.45	7.56	5.50	4.91
cr40x5b-1	1052.0	10.26	2.80	6.64	16.68	10.13	6.70	6.52	4.66
cr40x5b-2	981.5	8.57	1.26	3.70	16.18	8.42	4.55	3.79	5.41
cr40x5b-3	964.3	4.51	2.32	2.92	17.40	4.46	8.22	2.94	3.94
Average		6.05	1.35	4.24	8.23	6.04	3.64	4.14	2.99

Table 11

Gaps and CPU times after LP relaxation on instances of set δ_4 .

Instance	<i>z</i> *	VFF2		VFF3		CFF2		CFF3	
		Gap	t	Gap	t	Gap	t	Gap	t
P111112	1467.69	12.64	16.31	7.94	2180.38	12.60	119.93	6.91	313.17
P111212	1394.8	15.92	41.04	11.37	1763.18	15.91	214.59	9.09	451.88
P112112	1167.16	11.69	42.24	3.69	3245.86	11.91	339.71	3.72	547.29
P112212	791.66	19.99	53.95	2.97	1021.34	20.01	111.13	2.94	274.73
P113112	1245.45	19.27	31.51	7.84	4987.70	19.51	130.71	7.74	637.84
P113212	902.26	16.49	83.95	1.82	4383.76	16.90	774.21	1.96	1601.76
Average		16.00	44.83	5.94	2930.37	16.14	281.71	5.39	637.78

Table 12
Gaps and CPU times after 2 h on instances of set \mathscr{S}_1 .

Instance	<i>z</i> *	VFF2			VFF3			CFF2			CFF3		
		Gap	t	Nodes	Gap	t	Nodes	Gap	t	Nodes	Gap	t	Nodes
Perl83-12x2	204.00	0.00	0.02	0	0.00	0.05	0	0.00	0.11	3	0.00	0.08	0
Gas67-21x5	424.90	0.00	0.59	26	0.00	4.29	19	0.00	1.91	39	0.00	4.76	20
Gas67-22x5	585.11	0.00	0.07	0	0.00	0.45	1	0.00	0.19	7	0.00	1.41	9
Min92-27x5	3062.02	0.00	0.73	5	0.00	3.94	3	0.00	1.78	20	0.00	7.87	6
Gas67-29x5	512.10	0.00	1.01	10	0.00	7.28	13	0.00	3.84	20	0.00	18.06	11
Gas67-32x5	562.22	0.00	1.76	47	0.00	19.90	39	0.00	4.98	39	0.00	27.58	47
Gas67-32x5-2	504.33	0.00	1.01	2	0.00	4.72	5	0.00	2.32	7	0.00	3.96	9
Gas67-36x5	460.37	0.00	2.80	4	0.00	15.50	7	0.00	12.07	16	0.00	43.64	23
Chr69-50x5ba	565.62	0.00	44.78	224	0.00	530.77	169	0.00	212.91	384	0.00	1655.58	314
Chr69-50x5be	565.60	0.00	68.79	232	0.00	1093.98	351	0.00	200.49	258	0.00	4999.94	476
Perl83-55x15	1112.06	0.70	7496.92	2755	1.45	7269.41	30	0.85	7193.60	1090	1.14	7215.43	98
Chr69-75x10ba	886.30	9.03	7408.62	1869	10.67	7401.99	16	9.07	7193.13	1304	10.38	7315.95	22
Chr69-75x10be	848.85	3.26	7367.52	2394	6.10	7339.88	18	3.64	7193.51	1293	5.76	7472.10	28
Chr69-75x10bmw	802.08	3.37	7468.83	1766	5.25	7351.64	22	3.69	7194.08	1403	5.16	7417.08	30
Perl83-85x7	1622.50	0.68	7557.62	1404	1.29	7259.75	14	0.75	7193.95	1044	1.17	7250.88	19
Das95-88x8	355.78	0.00	411.15	129	0.73	7267.20	8	0.00	1308.87	289	0.32	7275.53	21
Chr69-100x10	833.43	0.51	7385.58	1777	2.83	7326.33	9	0.80	7193.80	330	2.46	7397.48	17
Average		1.03	2659.87	744	1.67	3111.59	43	1.11	2641.86	444	1.55	3418.08	68
Instances solved		11			10			11			10		
Average on small in	stances	0.00	12.16	55	0.00	168.09	61	0.00	44.06	79	0.00	676.29	92
Small instances solv	/ed	10			10			10			10		
Average on large in	stances	2.51	6442.32	1728	4.05	7316.60	17	2.69	6352.99	965	3.77	7334.92	34
Large instances solv	ed	1			0			1			0		

* Optimality proven for the first time.

Table 13Gaps and CPU times after 2 h on instances of set $\$_2$.

Instance	<i>z</i> *	VFF2			VFF3			CFF2			CFF3		
		Gap	t	Nodes	Gap	t	Nodes	Gap	t	Nodes	Gap	t	Nodes
ppw-20x5-0a	54793	0.00	5.04	704	0.00	12.61	2	0.00	21.70	1 0 0 9	0.00	25.59	197
ppw-20x5-0b	39 104	0.00	0.03	0	0.00	0.16	0	0.00	0.11	8	0.00	0.50	6
ppw-20x5-2a	48 908	0.00	1.31	137	0.00	5.93	1	0.00	4.65	191	0.00	7.44	77
ppw-20x5-2b	37 542	0.00	0.02	0	0.00	0.12	0	0.00	0.08	9	0.00	0.49	3
ppw-50x5-0a	90111	1.77	7336.51	9778	2.46	7207.13	186	2.39	7193.53	5 286	2.78	7210.67	949
ppw-50x5-0b	63242	1.23	7304.54	16772	0.00	1865.40	59	1.77	7193.39	6014	0.38	7199.65	1608
ppw-50x5-2a	88 298	1.00	7265.57	13 18 1	1.05	7198.80	193	1.21	7193.73	8 5 4 8	1.24	7197.10	1990
ppw-50x5-2b	67 308	1.17	7282.73	17 630	0.68	7199.72	114	1.50	7193.41	7854	0.87	7201.81	1086
ppw-50x5-2a'	84055	0.28	7244.32	24 306	0.48	7203.79	183	0.49	7193.36	11205	0.55	7203.78	1949
ppw-50x5-2b'	51822	0.00	10.64	134	0.00	136.19	7	0.00	41.93	289	0.00	125.11	91
ppw-50x5-3a	86203	1.16	7283.89	4915	2.09	7199.29	113	1.46	7194.24	2894	2.20	7210.56	632
ppw-50x5-3b	61830	0.00	71.76	596	0.00	647.18	17	0.00	378.75	1 0 0 0	0.00	1368.30	348
ppw-100x5-0a	274814	2.36	7293.80	350	2.82	7454.50	185	2.48	7196.30	119	2.68	7515.34	77
ppw-100x5-0b	214392	2.19	7420.00	460	3.09	7438.56	111	2.41	7197.83	197	3.33	10 298.00	0
ppw-100x5-2a	193671	1.60	7398.86	726	2.17	7413.93	118	1.65	7196.96	505	2.21	7281.76	0
ppw-100x5-2b	157 173	0.78	7323.10	1777	1.40	7270.06	97	0.88	7195.16	531	1.17	7231.19	12
ppw-100x5-3a	200079	1.44	7340.95	1379	1.93	7316.05	364	1.64	7197.17	546	1.64	7270.58	290
ppw-100x5-3b	152 441	0.57	7332.99	1225	0.74	7240.37	204	0.49	7196.00	329	0.85	7272.68	25
ppw-100x10-0a	289018	3.74	7394.33	59	5.78	7281.82	114	7.02	7243.67	0	4.49	7455.56	369
ppw-100x10-0b	234641	2.48	7334.20	821	4.50	7509.37	68	2.98	7194.80	32	4.17	7919.87	5
ppw-100x10-2a	243590	1.40	7351.82	764	3.28	7285.58	95	1.54	7197.52	73	2.10	7505.96	330
ppw-100x10-2b	203988	0.00	4734.83	8710	0.97	7293.31	24	0.11	7193.51	1698	0.82	7410.55	30
ppw-100x10-3a	252 421	4.02	7326.18	85	6.17	7228.90	100	4.70	7195.95	16	4.98	7459.89	579
ppw-100x10-3b	204597	2.15	7338.32	1033	4.00	7412.70	55	2.55	7194.91	56	3.95	7382.64	4
Average		1.22	5391.49	4398	1.82	5284.23	100	1.55	5417.03	2017	1.68	5698.13	444
Instances solved		7			7			6			6		
Average on small i	nstances	0.55	3650.53	7346	0.56	3223.03	73	0.73	3634.07	3 6 9 2	0.67	3729.25	745
Small instances so		6			7			6			6		
Average on large ii	nstances	1.89	7132.45	1449	3.07	7345.43	128	2.37	7199.98	342	2.70	7667.00	143
Large instances sol	lvod	1			0			0			0		

Gaps and CPU times after 2 h on instances of set 83

Instance	<i>z</i> *	VFF2		VFF2				CFF2			CFF3			
		Gap	t	Nodes										
cr30x5a-1	819.5	0.00	3.23	67	0.00	27.25	11	0.00	7.65	88	0.00	35.05	46	
cr30x5a-2	821.5	0.00	8.77	663	0.00	44.50	253	0.00	59.83	1244	0.00	38.20	234	
cr30x5a-3	702.3	0.00	0.91	0	0.00	3.50	0	0.00	1.77	38	0.00	7.82	27	
cr30x5b-1	880.0	0.00	9.05	395	0.00	86.25	235	0.00	34.66	439	0.00	90.66	184	
cr30x5b-2	825.3	0.00	2.55	8	0.00	14.78	9	0.00	7.26	113	0.00	14.57	43	
cr30x5b-3	884.6	0.00	3.25	40	0.00	21.85	11	0.00	11.06	137	0.00	28.52	92	
cr40x5a-1	928.1	0.00	140.31	1 308	0.00	1391.66	783	0.00	608.40	1342	0.14	7328.59	2143	
cr40x5a-2	888.4	0.00	86.31	1655	0.00	591.68	601	0.00	203.61	935	0.00	1059.93	692	
cr40x5a-3	947.3	0.00	76.63	1019	0.00	785.90	463	0.00	409.66	1286	0.00	1494.26	542	
cr40x5b-1	1052.0	0.00	3115.92	21471	0.86	7197.27	2396	0.57	7193.77	9358	1.03	7196.37	2243	
cr40x5b-2	981.5	0.00	7.61	25	0.00	104.38	45	0.00	46.77	1011	0.00	91.69	85	
cr40x5b-3	964.3	0.00	12.33	20	0.00	50.08	31	0.00	24.30	74	0.00	54.01	49	
Average		0.00	288.91	2223	0.07	859.93	403	0.05	717.39	1339	0.10	1453.31	532	
Instances sol	ved	12			11			11			10			

Table 15

Gaps and CPU times after 2 h on instances of set δ_4 .

Instance z^*		VFF2			VFF3			CFF2			CFF3		
		Gap	t	Nodes									
P111112	1467.69	2.76	7529.07	427	5.69	7389.51	9	3.17	7197.69	125	5.01	7361.46	25
P111212	1394.8	2.86	7444.58	594	8.39	7341.34	10	3.99	7193.81	147	6.42	7471.62	28
P112112	1167.16	0.49	7362.85	2205	2.22	7331.45	10	0.72	7197.28	542	2.22	7533.47	7
P112212	791.66	0.00	4980.13	8747	0.98	7326.49	10	0.20	7194.37	2763	0.97	7365.17	7
P113112	1245.45	3.64	7312.07	1954	7.83	7417.84	2	3.86	7195.71	537	4.99	7598.02	13
P113212	902.26	0.00	247.09	33	0.15	7373.92	3	0.00	1634.29	139	0.13	7689.31	5
Average		1.63	5812.63	2327	4.21	7363.43	7	1.99	6268.86	709	3.29	7503.18	14
Instances s	olved	2			0			1			0		

Table 16

Gaps and CPU times after 12 h on instances of set \mathcal{S}_1 .

Instance	<i>z</i> *	VFF2			VFF3			CFF2			CFF3		
		Gap	t	Nodes	Gap	t	Nodes	Gap	t	Nodes	Gap	t	Nodes
Perl83-12x2	204.00	0.00	0.02	0	0.00	0.05	0	0.00	0.11	3	0.00	0.08	0
Gas67-21x5	424.90	0.00	0.59	26	0.00	4.29	19	0.00	1.91	39	0.00	4.76	20
Gas67-22x5	585.11	0.00	0.07	0	0.00	0.45	1	0.00	0.19	7	0.00	1.41	9
Min92-27x5	3062.02	0.00	0.73	5	0.00	3.94	3	0.00	1.78	20	0.00	7.87	6
Gas67-29x5	512.10	0.00	1.01	10	0.00	7.28	13	0.00	3.84	20	0.00	18.06	11
Gas67-32x5	562.22	0.00	1.76	47	0.00	19.90	39	0.00	4.98	39	0.00	27.58	47
Gas67-32x5-2	504.33	0.00	1.01	2	0.00	4.72	5	0.00	2.32	7	0.00	3.96	9
Gas67-36x5	460.37	0.00	2.80	4	0.00	15.50	7	0.00	12.07	16	0.00	43.64	23
Chr69-50x5ba	565.62	0.00	44.78	224	0.00	530.77	169	0.00	212.91	384	0.00	1655.58	314
Chr69-50x5be	565.60	0.00	68.79	232	0.00	1093.98	351	0.00	200.49	258	0.00	4999.94	476
Perl83-55x15	1112.06	0.45	44278.60	14 429	1.09	43228.20	85	0.57	43 163.30	8651	0.77	43 188.20	430
Chr69-75x10ba	886.30	8.53	43923.00	9619	10.31	43 345.80	30	8.55	43 162.10	7889	9.37	43289.40	452
Chr69-75x10be	848.85	2.69	43902.30	12 090	5.58	43 353.70	33	2.95	43 161.20	7070	4.44	43 355.40	102
Chr69-75x10bmw	802.08	2.91	44528.40	8 496	4.44	43 315.00	66	3.20	43 166.10	8238	4.12	43 409.60	189
Perl83-85x7	1622.50	0.52	44470.70	6 905	0.84	43224.30	98	0.59	43 164.30	6428	0.87	43215.60	93
Das95-88x8	355.78	0.00	411.15	129	0.00	26533.80	99	0.00	1 308.87	289	0.00	25 008.10	160
Chr69-100x10	833.43	0.26	43933.90	9 206	1.51	43 396.80	61	0.47	43 168.30	1891	1.72	43 376.40	52
Average		0.90	15621.74	3613	1.40	16945.79	63	0.96	15 337.34	2426	1.25	17 153.27	141
Instances solved		11			11			11			11		
Average in small in:	stances	0.00	12.16	55	0.00	168.09	61	0.00	44.06	79	0.00	676.29	92
Small instances solv	ved	10			10			10			10		
Average in large ins	tances	2.19	37 921.15	8 696	3.39	40913.94	67	2.33	37 184.88	5779	3.04	40691.81	211
Large instances solv		1			1			1			1		

Table 17
Gaps and CPU times after 12 h on instances of set \mathscr{S}_2 .

Instance	<i>z</i> *	VFF2			VFF3			CFF2			CFF3		
		Gap	t	Nodes	Gap	t	Nodes	Gap	t	Nodes	Gap	t	Nodes
ppw-20x5-0a	54793	0.00	5.04	704	0.00	12.61	107	0.00	21.70	1 009	0.00	25.59	197
ppw-20x5-0b	39 104	0.00	0.03	0	0.00	0.16	0	0.00	0.11	8	0.00	0.50	6
ppw-20x5-2a	48 908	0.00	1.31	137	0.00	5.93	113	0.00	4.65	191	0.00	7.44	77
ppw-20x5-2b	37 542	0.00	0.02	0	0.00	0.12	0	0.00	0.08	9	0.00	0.49	3
ppw-50x5-0a	90 1 1 1	1.37	43 595.50	33712	2.05	43 176.50	4476	1.97	43 167.70	18 08 1	2.33	43 180.30	4 1 9
ppw-50x5-0b	63242	0.98	43 595.50	58 868	0.00	1865.40	2 605	1.57	43 167.20	20673	0.00	13 194.70	436
ppw-50x5-2a	88 298	0.75	43 4 18.50	47 48 1	0.80	43 172.10	7203	0.97	43 167.60	31819	0.91	43 170.40	8 3 3
ppw-50x5-2b	67 308	0.84	43574.60	61257	0.00	42721.30	14967	1.19	43 167.60	27 182	0.30	43 175.20	494
ppw-50x5-2a'	84055	0.14	43 350.80	95 1 1 4	0.33	43 177.50	11615	0.31	43 167.20	50204	0.35	43 175.00	10 49
ppw-50x5-2b'	51822	0.00	10.64	134	0.00	136.19	155	0.00	41.93	289	0.00	125.11	91
ppw-50x5-3a	86 203	0.94	43 479.80	18 603	1.71	43 199.40	2784	1.26	43 167.90	10656	1.86	43 177.50	249
ppw-50x5-3b	61830	0.00	71.76	596	0.00	647.18	247	0.00	378.75	1 0 0 0	0.00	1 384.13	348
ppw-100x5-0a	274814	2.19	43 556.70	6805	2.39	43510.20	260	2.28	43 171.20	2850	2.58	43 42 1.20	65
ppw-100x5-0b	214 392	1.99	44 111.80	4588	3.07	44 111.10	3	2.18	43 168.90	3 699	3.21	43 200.00	(
ppw-100x5-2a	193671	1.43	44 427.70	4532	1.78	43 425.80	277	1.48	43 170.50	4004	2.02	43276.10	34
ppw-100x5-2b	157 173	0.63	43711.50	9 9 8 9	0.69	43 224.60	1 365	0.74	43 165.80	3 986	0.72	43 206.70	544
ppw-100x5-3a	200 079	1.32	43846.10	6623	1.49	43 356.30	933	1.46	43 167.30	8919	1.46	43 259.60	401
ppw-100x5-3b	152 441	0.40	43541.60	7 460	0.18	43 205.30	2766	0.29	43 165.90	3 141	0.76	43 225.00	19
ppw-100x10-0a	289018	3.36	43811.60	2 120	4.25	43 436.60	863	3.32	43 171.80	692	4.36	43 477.00	482
ppw-100x10-0b	234641	2.27	43671.20	7 250	3.51	43 439.10	37	2.41	43 168.70	1291	3.39	43836.90	500
ppw-100x10-2a	243 590	1.29	43969.70	6861	1.85	43 437.00	8	1.31	43 170.60	2 354	1.98	43 475.00	421
ppw-100x10-2b	203 988	0.00	4734.83	8710	0.65	44 250.50	2 598	0.01	43 176.70	13 392	0.62	43 436.80	361
ppw-100x10-3a	252 421	3.59	44012.80	1924	4.62	43 456.40	2021	2.38	43 171.00	684	4.83	43 413.40	564
ppw-100x10-3b	204 597	1.94	43661.60	6 5 0 6	1.39	44 132.90	9	2.10	43 168.30	928	2.90	43 357.90	1 1 5
Average		1.06	31 173.36	16249	1.28	30 879.17	2 309	1.14	32 395.38	8 6 2 8	1.44	31 300.08	254
Instances solved		7			8			6			7		
Average on small	instances	0.42	21758.62	26 384	0.41	18 176.20	3 689	0.61	21621.03	13 427	0.48	19218.03	296
Small instances so	olved	6			8			6			7		
Average on large i	instances	1.70	40 588.09	6114	2.16	43 582.15	928	1.66	43 169.72	3828	2.40	43 382.13	2 12
	Large instances solved				0			0			0		

* Optimality proven for the first time.

Table 18

Gaps and CPU times after 12 h on instances of set δ_3 .

Instance	Instance <i>z</i> * VFF2				VFF3			CFF2			CFF3			
		Gap	t	Nodes	Gap	t	Nodes	Gap	t	Nodes	Gap	t	Nodes	
cr30x5a-1	819.52	0.00	3.23	67	0.00	27.25	11	0.00	7.65	88	0.00	35.05	46	
cr30x5a-2	821.50	0.00	8.77	663	0.00	44.5	253	0.00	59.83	1244	0.00	38.20	234	
cr30x5a-3	702.30	0.00	0.91	0	0.00	3.5	0	0.00	1.77	38	0.00	7.82	27	
cr30x5b-1	880.02	0.00	9.05	395	0.00	86.25	235	0.00	34.66	439	0.00	90.66	184	
cr30x5b-2	825.32	0.00	2.55	8	0.00	14.78	9	0.00	7.26	113	0.00	14.57	43	
cr30x5b-3	884.60	0.00	3.25	40	0.00	21.85	11	0.00	11.06	137	0.00	28.52	92	
cr40x5a-1	928.10	0.00	140.31	1 308	0.00	1391.66	783	0.00	608.40	1342	0.00	8619.65	2 1 4 3	
cr40x5a-2	888.42	0.00	86.31	1655	0.00	591.68	601	0.00	203.61	935	0.00	1059.93	692	
cr40x5a-3	947.30	0.00	76.63	1019	0.00	785.9	463	0.00	409.66	1286	0.00	1494.26	542	
cr40x5b-1	1052.04	0.00	3115.92	21471	0.00	27 430.7	12839	0.00	15757.00	24688	0.00	38 343.40	14040	
cr40x5b-2	981.54	0.00	7.61	25	0.00	104.38	45	0.00	46.77	1011	0.00	91.69	85	
cr40x5b-3	964.33	0.00	12.33	20	0.00	50.08	31	0.00	24.30	74	0.00	54.01	49	
Average		0.00	288.91	22223	0.00	2546.04	1273	0.00	1431.00	2616.25	0.00	4156.48	1515	
Instances so	lved	12			12			12			12			

In Tables 16–19 we report the results obtained by our algorithms after a maximum of 12 h. The column labels are the same as for the previous sets of tables.

In Tables 20–22 we compare our results with the method of Belenguer et al. [3]. The overall gaps and CPU times reported in the last rows are computed on the instances that could not be solved by any method and on those that were solved by all, respectively.

Finally, in Tables 23–26 we compare our algorithms against the exact method of Baldacci et al. [5]. The legend in the tables is the same used for the previous tables for the comparison with the method of Belenguer et al. [3]. The results reported by Baldacci et al. [5] are under the columns labeled BMW.

Gaps and CPU times after 12 h on instan	ces of set \mathcal{S}_4 .
---	------------------------------

Instance	<i>z</i> *	VFF2			VFF3	VFF3			CFF2			CFF3		
		Gap	t	Nodes	Gap	t	Nodes	Gap	t	Nodes	Gap	t	Nodes	
P111112	14676.9	2.30	44 319.80	3604	4.16	43 338.20	37	2.49	43 177.00	1535	4.65	43 290.90	34	
P111212	13948	2.20	44 120.90	4 199	5.08	43 293.90	44	2.56	43 167.00	1199	4.56	43 392.10	66	
P112112	11671.6	0.20	43745.40	13454	1.34	43 449.90	23	0.29	43 168.60	3934	0.81	43532.30	121	
P112212	7916.6	0.00	4980.13	8747	0.23	43269.20	1035	0.05	43169.10	16 394	0.33	43 339.20	363	
P113112	12 454.5	3.45	43 574.00	8057	4.14	43 4 15.10	19	3.69	43167.00	3276	3.38	43576.00	135	
P113212	9022.6	0.00	247.09	33	0.00	8247.08	45	0.00	1634.29	139	0.00	13705.40	206	
Average		1.36	30164.55	6349	2.49	37 502.23	2001	1.51	36247.17	4413	2.29	38 472.65	154	
Instances s	olved	2			1			1			1			

Table 20

Comparison against method BBPPW on instances of set \mathscr{S}_1 .

Instance	<i>z</i> *	BBPPW	1	VFF2		VFF3		CFF2		CFF3	
		Gap	t	Gap	t	Gap	t	Gap	t	Gap	t
Gas67-21x5	424.90	0.00	0.63	0.00	0.59	0.00	4.29	0.00	1.91	0.00	4.76
Gas67-22x5	585.11	0.00	0.17	0.00	0.07	0.00	0.45	0.00	0.19	0.00	1.41
Min92-27x5	3062.02	0.00	0.67	0.00	0.73	0.00	3.94	0.00	1.78	0.00	7.87
Gas67-29x5	512.10	0.00	1.03	0.00	1.01	0.00	7.28	0.00	3.84	0.00	18.06
Gas67-32x5	562.22	0.00	3.45	0.00	1.76	0.00	19.90	0.00	4.98	0.00	27.58
Gas67-32x5-2	504.33	0.00	0.50	0.00	1.01	0.00	4.72	0.00	2.32	0.00	3.96
Gas67-36x5	460.37	0.00	2.05	0.00	2.80	0.00	15.50	0.00	12.07	0.00	43.64
Chr69-50x5p	565.60	0.00	181.06	0.00	68.79	0.00	1093.98	0.00	200.49	0.00	4999.94
Chr69-75x10p	848.85	4.48	3017.83	3.26	7367.52	6.10	7339.88	3.64	7193.51	5.76	7472.10
Das95-88x8	355.78	1.20	3279.17	0.00	411.15	0.73	7267.20	0.00	1308.87	0.32	7275.53
# of solved instar	nces	8		9		8		9		8	
Avg gap on unsolv	ved instances	4.48		3.26		6.10		3.64		5.76	
Avg t on solved in			23.70		9.60		143.76		28.45		638.40

Table 21

Comparison against method BBPPW on instances of set δ_2 .

Instance	<i>z</i> *	BBPPW	1	VFF2		VFF3		CFF2		CFF3	
		Gap	t	Gap	t	Gap	t	Gap	t	Gap	t
ppw-20x5-0a	54793	0.00	2.41	0.00	5.04	0.00	12.61	0.00	21.70	0.00	25.59
ppw-20x5-0b	39 104	0.00	0.13	0.00	0.03	0.00	0.16	0.00	0.11	0.00	0.50
ppw-20x5-2a	48 908	0.00	2.81	0.00	1.31	0.00	5.93	0.00	4.65	0.00	7.44
ppw-20x5-2b	37 542	0.00	0.06	0.00	0.02	0.00	0.12	0.00	0.08	0.00	0.49
ppw-50x5-0a	90111	2.26	7212.25	1.77	7336.51	2.46	7207.13	2.39	7193.53	2.78	7210.67
ppw-50x5-0b	63242	1.37	5557.95	1.23	7304.54	0.00	1865.40	1.77	7193.39	0.38	7199.65
ppw-50x5-2a	88 2 98	1.11	7208.06	1.00	7265.57	1.05	7198.80	1.21	7193.73	1.24	7197.10
ppw-50x5-2b	67 340	1.43	6013.58	1.17	7282.73	0.68	7199.72	1.50	7193.41	0.87	7201.81
ppw-50x5-2a'	84055	0.47	7207.05	0.28	7244.32	0.48	7203.79	0.49	7193.36	0.55	7203.78
ppw-50x5-2b'	51822	0.00	9.16	0.00	10.64	0.00	136.19	0.00	41.93	0.00	125.11
ppw-50x5-3a	86203	1.80	7206.95	1.16	7283.89	2.09	7199.29	1.46	7194.24	2.20	7210.56
ppw-50x5-3b	61830	0.00	96.86	0.00	71.76	0.00	647.18	0.00	378.75	0.00	1368.30
# of solved insta	nces	6		6		7		6		6	
Avg gap on unsol	ved instances	1.41		1.08		1.35		1.41		1.53	
Avg t on solved in	nstances		18.57		14.80		133.70		74.54		254.57

Table 22

Comparison against method BBPPW on instances of set \mathcal{S}_3 .

Instance	Ζ*	BBPPW	r	VFF2		VFF3		CFF2		CFF3	CFF3		
		Gap	t	Gap	t	Gap	t	Gap	t	Gap	t		
cr30x5a-1	819.5	0.00	50.22	0.00	3.23	0.00	27.25	0.00	7.65	0.00	35.05		
cr30x5a-2	821.5	0.00	53.89	0.00	8.77	0.00	44.50	0.01	59.83	0.00	38.20		
cr30x5a-3	702.3	0.00	0.73	0.00	0.91	0.00	3.50	0.00	1.77	0.00	7.82		
cr30x5b-1	880.0	0.00	8.48	0.00	9.05	0.00	86.25	0.00	34.66	0.00	90.66		
cr30x5b-2	825.3	0.00	1.09	0.00	2.55	0.00	14.78	0.00	7.26	0.00	14.57		
cr30x5b-3	884.6	0.00	5.63	0.00	3.25	0.00	21.85	0.00	11.06	0.00	28.52		

(continued on next page)

Table 22 (continued)

Instance	<i>z</i> *	BBPPW	r	VFF2		VFF3		CFF2		CFF3	
		Gap	t	Gap	t	Gap	t	Gap	t	Gap	t
cr40x5a-1	928.1	0.00	305.25	0.00	140.31	0.00	1391.66	0.00	608.40	0.14	7328.59
cr40x5a-2	888.4	0.00	98.34	0.00	86.31	0.00	591.68	0.00	203.61	0.00	1059.93
cr40x5a-3	947.3	0.00	158.27	0.00	76.63	0.00	785.90	0.00	409.66	0.00	1494.26
cr40x5b-1	1052.0	0.00	3694.45	0.00	3115.92	0.86	7197.27	0.57	7193.77	1.03	7196.37
cr40x5b-2	981.5	0.00	10.25	0.00	7.61	0.00	104.38	0.00	46.77	0.00	91.69
cr40x5b-3	964.3	0.00	11.36	0.00	12.33	0.00	50.08	0.00	24.30	0.00	54.01
# of solved in	stances	12		12		11		11		10	
Avg t on solve	ed instances		63.96		31.90		283.80		128.63		931.21

Comparison against method BMW on instances of set \mathcal{S}_1 .

Instance	<i>z</i> *	BMW		VFF2		VFF3		CFF2		CFF3	
		Gap	t	Gap	t	Gap	t	Gap	t	Gap	t
Perl83-12x2	204.0	0.0	0.5	0.0	0.0	0.0	0.1	0.0	0.1	0.0	0.1
Gas67-21x5	424.9	0.0	3.9	0.0	0.6	0.0	4.3	0.0	1.9	0.0	4.8
Gas67-22x5	585.1	0.0	6.0	0.0	0.1	0.0	0.5	0.0	0.2	0.0	1.4
Min92-27x5	3062.0	0.0	47.0	0.0	0.7	0.0	3.9	0.0	1.8	0.0	7.9
Gas67-29x5	512.1	0.0	178.2	0.0	1.0	0.0	7.3	0.0	3.8	0.0	18.1
Gas67-32x5	562.2	0.0	63.4	0.0	1.8	0.0	19.9	0.0	5.0	0.0	27.6
Gas67-32x5-2	504.3	0.0	117.9	0.0	1.0	0.0	4.7	0.0	2.3	0.0	4.0
Gas67-36x5	460.4	0.0	2.9	0.0	2.8	0.0	15.5	0.0	12.1	0.0	43.6
Chr69-50x5b	565.6	0.0	93.9	0.0	44.8	0.0	530.8	0.0	212.9	0.0	1655.6
Chr69-50x5p	565.6	0.0	112.9	0.0	68.8	0.0	1094.0	0.0	200.5	0.0	4999.9
Perl83-55x15	1112.1	0.0	291.2	0.5	44 278.6	1.1	43 228.2	0.6	43 163.3	0.8	43 188.2
Chr69-75x10p	848.8	0.0	3413.5	2.7	43 902.3	5.6	43 353.7	3.0	43 161.2	4.4	43 355.4
Chr69-75x10bmw	802.1	0.0	2826.9	2.9	44 528.4	4.4	43 315.0	3.2	43 166.1	4.1	43 409.6
Perl83-85x7	1622.5	0.0	488.1	0.5	44 470.7	0.8	43 224.3	0.6	43 164.3	0.9	43215.6
Chr69-100x10	833.4	0.0	13074.7	0.3	43 933.9	1.5	43 396.8	0.5	43 168.3	1.7	43 376.4
# of solved instances		15		10		10		10		10	
Avg t on solved insta	nces		62.66		12.156		168.088		44.06		676.288

Table 24

Comparison against method BMW on instances of set δ_2 .

Instance	<i>z</i> *	BMW		VFF2		VFF3		CFF2		CFF3	
		Gap	t	Gap	t	Gap	t	Gap	t	Gap	t
ppw-20x5-0a	54793	0.0	10.2	0.0	5.0	0.0	12.6	0.0	21.7	0.0	25.6
ppw-20x5-0b	39 104	0.0	17.9	0.0	0.0	0.0	0.2	0.0	0.1	0.0	0.5
ppw-20x5-2a	48 908	0.0	3.8	0.0	1.3	0.0	5.9	0.0	4.7	0.0	7.4
ppw-20x5-2b	37 542	0.0	44.8	0.0	0.0	0.0	0.1	0.0	0.1	0.0	0.5
ppw-50x5-0a	90111	0.0	52.9	1.4	43 595.5	2.1	43 176.5	2.0	43 167.7	2.3	43 180.3
ppw-50x5-0b	63242	0.0	8928.9	1.0	43 595.5	0.0	1865.4	1.6	43 167.2	0.0	13 194.7
ppw-50x5-2a	88 298	0.0	71.6	0.7	43 418.5	0.8	43 172.1	1.0	43 167.6	0.9	43 170.4
ppw-50x5-2b	67 340	2.7	9531.8	0.8	43 574.6	0.0	42721.3	1.2	43 167.6	0.3	43 175.2
ppw-50x5-2a'	84055	0.0	58.5	0.1	43 350.8	0.3	43 177.5	0.3	43 167.2	0.3	43 175.0
ppw-50x5-2b'	51822	0.0	192.0	0.0	10.6	0.0	136.2	0.0	41.9	0.0	125.1
ppw-50x5-3a	86203	0.0	61.5	0.9	43 479.8	1.7	43 199.4	1.3	43 167.9	1.9	43 177.5
ppw-50x5-3b	61830	0.0	131.2	0.0	71.8	0.0	647.2	0.0	378.8	0.0	1384.1
ppw-100x5-0a	274814	0.0	402.6	2.2	43 556.7	2.4	43 5 1 0.2	2.3	43 171.2	2.6	43 42 1.2
ppw-100x5-0b	214392	0.8	9734.2	2.0	44 111.8	3.1	44 111.1	2.2	43 168.9	3.2	43 200.0
ppw-100x5-2a	193671	0.0	116.5	1.4	44 427.7	1.8	43 425.8	1.5	43 170.5	2.0	43276.1
ppw-100x5-2b	157 173	0.4	15 458.9	0.6	43711.5	0.7	43 224.6	0.7	43 165.8	0.7	43 206.7
ppw-100x5-3a	200079	0.0	273.4	1.3	43846.1	1.5	43 356.3	1.5	43 167.3	1.5	43 259.6
ppw-100x5-3b	152 441	0.0	1019.5	0.4	43 541.6	0.2	43 205.3	0.3	43 165.9	0.8	43 225.0
ppw-100x10-0a	289018	1.9	23462.5	3.4	43811.6	4.3	43436.6	3.3	43171.8	4.4	43477.0
ppw-100x10-0b	234641	2.2	20 142.2	2.3	43671.2	3.5	43 439.1	2.4	43 168.7	3.4	43836.9
ppw-100x10-2a	243590	0.0	7836.8	1.3	43 969.7	1.8	43 437.0	1.3	43 170.6	2.0	43 475.0
ppw-100x10-2b	203 988	0.0	1755.9	0.0	4734.8	0.6	44 250.5	0.0	43 176.7	0.6	43 436.8
ppw-100x10-3a	252 421	2.1	14796.2	3.6	44 012.8	4.6	43 456.4	2.4	43 17 1.0	4.8	43 413.4
ppw-100x10-3b	204597	1.6	20 323.3	1.9	43 66 1.6	1.4	44 132.9	2.1	43 168.3	2.9	43 357.9
# of solved instanc	es	17		7		8		6		7	
Avg gap on unsolve		1.5		2.3		2.9		2.2		3.2	
Avg t on solved ins	tances		66.7		14.8		133.7		74.5		257.2

Comparison against method BMW on instances of set 83.

Instance	<i>z</i> *	BMW		VFF2		VFF3		CFF2		CFF3	
		Gap	t	Gap	t	Gap	t	Gap	t	Gap	t
cr30x5a-1	819.5	0.0	75.4	0.0	3.2	0.0	27.3	0.0	7.7	0.0	35.1
cr30x5a-2	821.5	0.0	121.9	0.0	8.8	0.0	44.5	0.0	59.8	0.0	38.2
cr30x5a-3	702.3	0.0	66.3	0.0	0.9	0.0	3.5	0.0	1.8	0.0	7.8
cr30x5b-1	880.0	0.0	96.9	0.0	9.1	0.0	86.3	0.0	34.7	0.0	90.7
cr30x5b-2	825.3	0.0	57.1	0.0	2.6	0.0	14.8	0.0	7.3	0.0	14.6
cr30x5b-3	884.6	0.0	39.2	0.0	3.3	0.0	21.9	0.0	11.1	0.0	28.5
cr40x5a-1	928.1	0.0	269.1	0.0	140.3	0.0	1391.7	0.0	608.4	0.0	8619.7
cr40x5a-2	888.4	0.0	260.7	0.0	86.3	0.0	591.7	0.0	203.6	0.0	1059.9
cr40x5a-3	947.3	0.0	244.1	0.0	76.6	0.0	785.9	0.0	409.7	0.0	1494.3
cr40x5b-1	1052.0	0.0	230.3	0.0	3115.9	0.0	27 430.7	0.0	15757.0	0.0	38 343.4
cr40x5b-2	981.5	0.0	296.8	0.0	7.6	0.0	104.4	0.0	46.8	0.0	91.7
cr40x5b-3	964.3	0.0	231.2	0.0	12.3	0.0	50.1	0.0	24.3	0.0	54.0
# of solved in	stances	12		12		12		12		12	
Avg t on solve	ed instances		165.75		288.91		2546.04		1431.00		4156.48

Table 26

Comparison against method BMW on instances of set \mathcal{S}_4 .

Instance	<i>z</i> *	BMW		VFF2		VFF3		CFF2		CFF3	
		Gap	t	Gap	t	Gap	t	Gap	t	Gap	t
P111112	14676.9	0.0	4569.0	2.3	44319.8	4.2	43 338.2	2.5	43 177.0	4.7	43 290.9
P111212	13948.0	0.0	7110.5	2.2	44 120.9	5.1	43 293.9	2.6	43 167.0	4.6	43 392.1
P112112	11671.6	0.0	4021.9	0.2	43745.4	1.3	43 449.9	0.3	43 168.6	0.8	43 5 32.3
P112212	7916.6	0.0	5935.0	0.0	4980.1	0.2	43 269.2	0.1	43 169.1	0.3	43 339.2
P113112	12 454.5	1.6	57911.3	3.5	43574.0	4.1	43 415.1	3.7	43 167.0	3.4	43 576.0
P113212	9022.6	0.0	7264.6	0.0	247.1	0.0	8247.1	0.0	1634.3	0.0	13705.4
# of solved	nstances	5		2		1		1		1	
Avg gap on instances	unsolved	1.6		3.5		4.1		3.7		3.4	
Avg t on sol	ved instances		7264.6		247.1		8247.1		1634.3		13705.4

References

- [1] J. Perl, M.S. Daskin, A warehouse location-routing problem, Transportation Research B 19 (1985) 381–396.
- [2] G. Laporte, Y. Nobert, D. Arpin, An exact algorithm for solving a capacitated location-routing problem, Annals of Operations Research 6 (1986) 293–310.
 [3] J.M. Belenguer, E. Benavent, C. Prins, C. Prodhon, R. Wolfler-Calvo, A branch-and-cut algorithm for the capacitated location routing problem, Computers & Operations Research 38 (2011) 931–941.
- [4] Z. Akca, R.T. Berger, T.K. Ralphs, Modeling and solving location, routing, and scheduling problems, in: Proceedings of the Eleventh INFORMS Computing Society Meeting, Charleston, South Carolina, USA, 2009, pp. 309–330.
- [5] R. Baldacci, A. Mingozzi, R. Wolfler-Calvo, An exact method for the capacitated location-routing problem, Operations Research 59 (2011) 1284–1296.
 [6] P.H. Hansen, B. Hegedahl, S. Hjortkjaer, B. Obel, A heuristic solution to the warehouse location-routing problem, European Journal of Operational Research 76 (1994) 111–127.
- [7] T.-H. Wu, C. Low, J.-W. Bai, Heuristic solutions to multi-depot location-routing problems, Computers & Operations Research 29 (2002) 1393-1415.
- [8] C.K.Y. Lin, C.K. Chow, A. Chen, A location-routing-loading problem for bill delivery services, Computers & Operations Research 43 (2002) 5–25.
- [9] S.C. Liu, C.C. Lin, A heuristic method for the combined location routing and inventory problem, International Journal of Advanced Manufacturing
- Technologies 26 (2005) 372–381.
- [10] D. Tuzun, Ll. Burke, A two-phase tabu search approach to the location routing problem, European Journal of Operational Research 116 (1999) 87–99.
 [11] C. Prins, C. Prodhon, R. Wolfler-Calvo, A memetic algorithm with population management (MA|PM) for the capacitated location-routing problem,
- in: J. Gottlieb, G.R. Raidl (Eds.), EvoCOP 2006, Lecture Notes in Computer Science, vol. 3906, Springer-Verlag, Berlin, Heidelberg, 2006, pp. 183–194. [12] Z. Ozyurt, D. Aksen, Solving multi-depot location-routing problem with time windows using Lagrangian relaxation, in: ODYSSEUS 2006, Third
- International Workshop on Freight Transportation and Logistics, Altea, Spain, 2006. [13] F. Margot, Symmetry in integer linear programming, in: M. Jünger, T.M. Liebling, D. Naddef, G.L. Nemhauser, W.R. Pulleyblank, G. Reinelt, G. Rinaldi,
- LA. Wolsey (Eds.), 50 Years of Integer Programming 1958–2008, 2010, pp.
 LA. Wolsey (Eds.), 50 Years of Integer Programming 1958–2008, 2010, pp.
 LA. Beldezei F. Ludiizentetingu, A. Minggeri A. guestion for the constituted unbide neutring mathem based on a two commodity networks.
- [14] R. Baldacci, E. Hadjiconstantinou, A. Mingozzi, An exact algorithm for the capacitated vehicle routing problem based on a two-commodity network flow formulation, Operations Research 52 (2004) 723–738.
- [15] M.L. Fisher, Optimal solution of vehicle routing problems using minimum *k*-trees, Operations Research 42 (1994) 626–642.
- [16] L. Gouveia, A result on projection for the vehicle routing problem, European Journal of Operational Research 85 (1995) 610–624.
- [17] J. Lysgaard, A.N. Letchford, R.W. Eglese, A new branch-and-cut algorithm for the capacitated vehicle routing problem, Mathematical Programming 100 (2004) 423-445.
- [18] V. Chvátal, Edmonds polytopes and weakly Hamiltonian graphs, Mathematical Programming 5 (1973) 29-40.
- [19] M. Grötschel, M.W. Padberg, On the symmetric travelling salesman problem I: inequalities, Mathematical Programming 16 (1979) 265-280.
- [20] G. Laporte, Y. Nobert, Comb inequalities for the vehicle routing problem, Methods of Operations Research 51 (1984) 271–276.
- [21] D.L. Applegate, R.E. Bixby, V. Chvátal, W.J. Cook, The Traveling Salesman Problem: A Computational Study, Princeton University Press, Princeton, 2007.
- [22] S. Martello, D. Pisinger, P. Toth, Dynamic programming and strong bounds for the 0-1 knapsack problem, Management Science 45 (1999) 414-424.
- [23] S.T. McCormick, M.R. Rao, G. Rinaldi, Easy and difficult objective functions for max cut, Mathematical Programming Series B 94 (2003) 459-466.
- [24] R.E. Gomory, T.C. Hu, Multi-terminal network flows, Journal of the SIAM 9 (1961) 551–570.
- [25] U. Blasum, W. Hochstättler, Application of the Branch and Cut Method to the Vehicle Routing Problem, Technical Report, Zentrum für Angewandte Informatik Köln, Germany, 2002.

- [26] Z. Gu, G.L. Nemhauser, M.W.P. Savelsbergh, Lifted cover inequalities for 0–1 integer programs: computation, INFORMS Journal on Computing 10 (1998)
- 427–437.
 [27] S. Barreto, Análise e Modelização de Problemas de localização-distribuição, in: Ph.D. Thesis, University of Aveiro, Campus Universitário de Santiago, 3810-193 Aveiro, Portugal, 2004 (in Portuguese).
- [28] R. Fukasawa, H. Longo, J. Lysgaard, M.P. de Aragão, M. Reis, E. Uchoa, R.F. Werneck, Robust branch-and-cut-and-price for the capacitated vehicle routing problem, Mathematical Programming Series A 106 (2006) 491–511.
- [29] R. Baldacci, N. Christofides, A. Mingozzi, An exact algorithm for the vehicle routing problem based on the set partitioning formulation with additional cuts, Mathematical Programming 115 (2008) 351–385.
- [30] S. Ropke, J.-F. Cordeau, Branch and cut and price for the pickup and delivery problem with time windows, Transportation Science 43 (2009) 267–286.
 [31] R. Baldacci, E. Bartolini, A. Mingozzi, An exact algorithm for the pickup and delivery problem with time windows, Operations Research 59 (2011)
- 414–426.
 [32] E. Bartolini, J.-F. Cordeau, G. Laporte, Improved lower bounds and exact algorithm for the capacitated arc routing problem, Mathematical Programming Series A 137 (2013) 409–452.